

DANE COUNTY DEPARTMENT of PUBLIC WORKS, HIGHWAY and TRANSPORTATION

County Executive Joseph T. Parisi

1919 Alliant Energy Center Way • Madison, Wisconsin 53713 Phone: (608) 266-4018 • Fax: (608) 267-1533

Commissioner / Director Gerald J. Mandli

February 16, 2017

ATTENTION ALL REQUEST FOR PROPOSAL (RFP) HOLDERS RFP NO. 316039 - ADDENDUM NO. 4 BIOGAS CLEANING EQUIPMENT FOR PIPELINE INJECTION DANE COUNTY LANDFILL SITE #2 7102 U.S. HIGHWAY 12 & 18 MADISON, WISCONSIN

PROPOSALS DUE: TUESDAY, FEBRUARY 28, 2017, 2:00 PM. DUE DATE AND TIME **ARE NOT** CHANGED BY THIS ADDENDUM

This Addendum is issued to modify, explain or clarify the original Request for Proposal (RFP) and is hereby made a part of the RFP. Proposers must acknowledge this addendum on the Addendum form and submit with Proposal as outlined in RFP Cover Letter.

PLEASE MAKE THE FOLLOWING CHANGES:

1. Requested Services and Business Information

a. Table 2. Gas Quality at Dane County Landfill Site #2

Data is collected using a Fluid Component International (FCI), Model No. ST98 <u>after</u> the landfill gas has passed through the chiller (i.e. approximately the same location as the gas sample was taken). See Appendix E for flow meter specifications.

Enclosures

Appendix E – Flow Meter Specifications

Receipt of the following addenda and inclusion of their provisions in this Proposal is hereby acknowledged:

Addendum No(s).	through	
Dated		
Signature		

If any additional information about this Addendum is needed, please contact John Welch at (608) 516-4154, or Welch@countyofdane.com.

APPENDIX E – FLOW METER SPECIFICATIONS

SERIE 8 L L S FCI

FCI ST98 Series Thermal Mass Flow Meters

Gas Flow Measurement Solutions for Process and Plant Applications



Wastewater Treatment, Landfills

Refineries

Oil & Gas

Mining

Metals

Manufacturing

Cement, Stone, Brick, Glass

Power Utilities

Pulp & Paper

Food & Beverage

And more...



ST98 Series Features

- Air and Gas Direct Mass Flow Measuring
- Flow Rate, Total Flow, and Temperature Display
- No Moving Parts, Lowest Maintenance
- Line Sizes 1" to 42" [25 mm to 1066 mm]
- Precision Calibrated
- Fluid Temperatures to 850 °F [454 °C]
- Rugged, All-Metal Agency-Certified Enclosures
- Integral and Remote Electronics Versions
- Comprehensive Approvals for Hazardous Locations
- RS232C, HART® and PROFIBUS® Communications
- 110 Year MTBF



Model ST98 is an insertion flow meter for pipe sizes from 2 1/2" to 42" [64 to 1066 mm]. Typical calibration range is from 0.75 to 600 SFPS [0.21 to 172 NMPS].¹

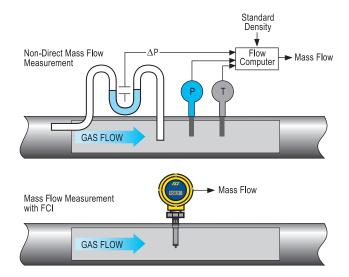


Model ST98L is an in-line flow meter for use in line sizes 1", 1 1/2" and 2" [DN25, DN40, and DN50]. Typical calibration range is from 0.006 SCFM to 1850 SCFM [0.01 NCMH to 3140 NCMH].

The ST98 Air / Gas Mass Flow Meter Solution

ST98 flow meters combine proprietary equal mass thermal dispersion flow sensing elements, precision electronics, and exacting fluid calibrations, all packaged within rugged, industrial enclosures. The ST98 Series delivers a superior air/gas flow measurement solution that continuously meets performance specifications in the most demanding process and plant applications with virtually no scheduled maintenance.

ST98 flow meters feature FCl's patented no-moving parts flow element design that provides direct mass flow measurement with just a single process penetration. This saves you space and eliminates unnecessary installation, expense, and performance degradation associated with separate temperature and pressure sensors, and density calculation devices needed with inferred mass flow techniques. With no moving parts to plug or foul, ST98's deliver extensive cost savings over alternative high maintenance technologies. The result is an accurate and highly repeatable mass flow measurement at the lowest total installed cost. In today's complex process control schemes, the ST98 Series provides accurate gas flow measurements essential for process consistency, quality and safe plant operation.



FCI's ST98 Series features an accuracy of $\pm 1\%$ of reading, 0.5% of full scale and repeatability of $\pm 0.5\%$ of reading. The turndown ratio is factory preset to your application from a minimum of 10:1 to a maximum of 100:1 and is field adjustable within the calibrated range. ST98 flow meters are offered in a wide range of packaging options, mounting and installation options that ensure configuration matched to your exact application conditions. From compressed air to hydrocarbon gases, single gases to bio-gas mixtures, ST98 flow meters are at work improving processes throughout the world.

At standard conditions of 70 °F and 14.7 psia [0 °C and 1,01325 bar(a) for metric normal conditions]. Actual calibration range depends on actual fluid and conditions.

Sensors Optimized to Meet the Application







High quality thermal mass flow measurement begins with the sensor element in the flow stream. Only FCI combines six decades of field experience with extensive R&D and performance validation utilizing an on-premise flow laboratory with more than 18 flow stands. FCI is the leader in thermal mass flow sensor innovation, reducing the size of instruments, accelerating response time and improving overall operation in applications with dramatic temperature swings. Further, ST98 Series flow elements are all-welded to ensure maximum strength, durability and leak prevention, and they are offered standard in either 316L stainless steel or Hastelloy-C276.

To maximize performance and long life for your applications, ST98 Series is engineered and offered with a choice of flow element styles. The

—FPC style is an exclusive FCI design that features a patent-pending flow conditioner, fast response time and a protective shroud. For many applications with clean gases and for compressed air using an insertion style instrument, the —FPC is the recommended solution. For the in-line Model ST98L, the —FP is the preferred solution. In other applications such as wet, dirty, erosive, or corrosive gases or with rapidly changing flow rates, where response time is less important, the —S is regularly specified. Table 1 provides a summary of conditions and characteristics to consider in selecting a flow element style.

ST98 Series Flow Element Selection

Flow Element	-FPC	–FP	- S	
Conditions or Characteristics				
All clean gases				
Air/compressed air				
Slightly dirty gases				
Damp/moist gases				
Very dirty gases	0			
Wet gases	0			
Erosive ²	0	\bigcirc		
Corrosive	0	\bigcirc		
Particulates in flow stream ²	0			
Pulsing		\bigcirc		
Fast response time			0	
Dynamic temperature swings			0	
Rapid or erratic changes in flow requiring smoothed response and output	0	\otimes		
Less-than-ideal straight run (without Vortab® flow conditioning)		0	0	
Frequent cleaning required	0			
With VeriCal option and ST98 models				

- = Excellent performance, preferred solution
- ☐ = Good performance, acceptable solution
- S = Not recommended

Find your gas here?

FCI has provided thermal mass flow meter solutions for all of these and more...

Acetaldehyde Acetic Acid	Ethyl Acrylate Ethyl Alcohol	Krypton Landfill Gas	Propadiene Propane
Acetone	Ethyl Amine	$(CH_4 + CO_2)$	Propanol
Acetonitrile	Ethyl Benzene	M-Cresol	Propyl Chloride
Acetyl Chloride	Ethyl Bromide	Mercury	Propylene
Acetylene	Ethyl Chloride	Methane	Propylene Oxide
Air	Ethyl Fluoride	Methanol	• •
Allyl Chloride	Ethyl Mercaptan	Methyl Acetate	Propyne P-Xylene
Ammonia	Ethylene	Methyl Alcohol	R-11
Aniline	Ethylene	Methyl Amine	R-112
Argon	Dichloride	Methyl Butane	n-112 R-113
Benzene	Ethylene Oxide	Methyl Fluoride	R-113
Bio-Gas	Flare Gas	Methyl Formate	R-114B2
$(CH_4 + CO_2)$	Fluorine	Methyl Hexane	
Boron Trifluoride	Fluorobenzene	Methyl Hydrazine	R-115
Bromine	Fluoroform	Methyl	R-116
Bromobenzene	Freon-11	Mercaptan	R-12
Butadiene	Freon-12	Methyl Octane	R-13
Butene	Freon-13	Methyl Pentane	R-13B1
Butylene Oxide	Freon-14	Methylal	R-14
Butyne	Freon-21	Methylene	R-142B
Carbon Dioxide	Freon-22	Chloride	R-152A
Carbon Disulfide	Freon-23	Morpholine	R-21
Carbon Monoxide	Furan	M-Xylene	R-216
Carbon	Halon	Naphthalene	R-22
Tetrachloride	Helium	Natural Gas	R-23
Carbonyl Sulfide	Heptene	N-Butane	R-500
Chlorine	Hexanol	N-Butane	R-502
Chlorobenzene	Hexene	N-Butanol	R-503
Chloroethane	Hydrazine	N-Butyl Alcohol	R-504
Chloroform	Hydrogen	N-Decane	Radon
Chloromethane	Hydrogen	N-Dodecane	R-C318
Chloroprene	Bromide	Neon	Saturated Steam
Cis-2-Butene	Hydrogen	Neopentane	Silane
Cis-2-Hexene	Chloride	N-Heptane	Silicon
Cumene	Hydrogen	N-Hexane	Tetrachloride
Cyanogen	Cyanide	Nitric Oxide	Styrene
Cyclobutane	Hydrogen	Nitrogen	Sulfur Dioxide
Cyclohexane	Deuteride	Nitrogen Dioxide Nitromethane	Sulfur
Cyclooctane Cyclopentane	Hydrogen Fluoride	Nitrous Oxide	Hexafluoride
	Hydrogen lodide	N-Nonane	Sulfur Trioxide
Cyclopropane Decene	Hydrogen	N-Octane	Superheated
Deuterium	Peroxide	Nonene	Thiophene
Deuterium Oxide	Hydrogen Sulfide	N-Pentane	Titanium
Diethyl Amine	lodine	N-Propanol	Tetrachloride
Diethyl Ether	Isobutane	N-Propyl Alcohol	Toluene
Diethyl Ketone	Isobutene	N-Propyl Amine	Trans-2-Butene
Digester Gas	Isobutyl Alcohol	N-Undecane	Trimethyl Amine
(CH ₄ +CO ₂)	Isoheptane	Octene	Triptane
Dimethyl Ether	Isohexane	Oxygen	Uranium
Dimethyl	Isooctane	0-Xylene	Hexafluoride
Propane	Isopentane	Ozone	Vinyl Acetate
Dimethyl Sulfide	Isoprene	Pentanol	Vinyl Chloride
Ethane	Isopropyl Alcohol	Pentene	Vinyl Fluoride
Ethanol	Isopropyl Amine	Phenol	Vinyl Formate
Ethyl Acetate	Ketene	Phosgene	Water Vapor
,	-		

² Chromium carbide coating also available – contact FCI

Robust, Rugged Electronics and Transmitter

ST98 Series transmitters feature robust, microprocessor-based electronics that undergo rigorous testing and quality assurance checks to ensure continuous, reliable long-term operation in the most demanding installations. The electronics feature FCI's exclusive, multi-poly curve fit linearization technique to achieve maximum flow measurement accuracy and repeatability. All gas calibration data specifics for your meter and your application are stored in non-volatile memory and always retained in the event of a power loss.

All wiring terminal blocks are easily and safely accessed through the ST98 enclosure's front door or via the removable dual-covers of the explosion-proof transmitter. The instrument's universal power supply accepts AC (85 to 260 volts) or 24 Vdc. The transmitter's analog output is field selectable as 4-20 mA, 0-5 Vdc, or 0-10 Vdc. An optional digital, 2 line-by-16 character LCD is available to display flow, temperature and total flow

Digital Communications

ST98 Series models include a serial RS232C I/O port. Instrument configuration and comprehensive diagnostics are performed via simple connection to a portable PC via hyperterminal mode, or via a FCI Model FC88 portable programmer. Actual

measurements, including flow rate, total flow, temperature values, and diagnostics are continuously accessible from the serial output. The industry standard HART and PROFIBUS digital communications protocols are also an available option.

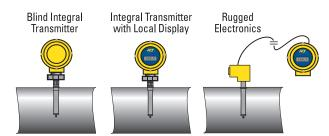




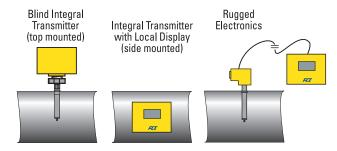
- HART Field Communications Protocol For connection in HART networks, the ST98 flow transmitter supports two-way communications for easy access to measured process data, diagnostics, calibration and configuration information. Both flow and temperature data are available as PV1 and PV2 within the HART Protocol. FCl's HART manufacturer ID is 0000A6 and the ST98 device type is 0078. Device description (DD) files are installed and downloadable from the HART web site.
- PROFIBUS Process Field Bus ST98's PROFIBUS interface supports connection in a PROFIBUS network as a —DP device. The communications protocol is fully Profile 3 compatible. In addition, FCI optionally offers single instrument and enterprise level DTM software packages to facilitate and reduce the costs of integrating ST98 into the PROFIBUS network. ST98's PROFIBUS has been certified by the PROFIBUS organization, certification number Z01212.

ST98 Insertion

Hazardous Locations

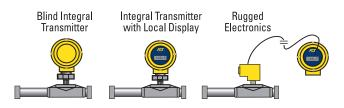


Non-hazardous Locations

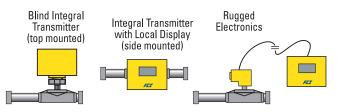


ST98L In-Line

Hazardous Locations



Non-hazardous Locations





Rugged Packaging for Long Service Life and Installation Choices to Match Your Application

ST98 flow meters are offered in several enclosure configurations to ensure application reliability, readability of the digital display, ease of installation and accessibility. These include a weatherproof, carbon steel NEMA/CSA Type 4 [IP66] rated enclosure, an aluminum NEMA/CSA Type 4X [IP66] rated enclosure, or an aluminum explosion-proof enclosure for hazardous locations. Agency approvals include FM, CSA, ATEX, GOST/RTN, IEC, CPA, and NEPSI. Any of the transmitter enclosure choices can be ordered integrally mounted with the sensor probe or for remote mounting up to 1000 feet (350m) away. Hazardous location approvals meet Class I & II, Div.1 & 2, Groups B, C, D, E, F & G; and per ATEX/IECEx II2 GD Exd IIC T4.

Process Connection Choices for Installation Ease

Standard process connections for the ST98's insertion flow element are a 3/4 or 1 inch male NPT stain-less steel compression fitting with either an adjustable teflon ferrule, rated to 150 psig [10 bar(g)] and 200 °F [93 °C], or a stainless steel ferrule, rated to 250 psig [17 bar(g)] and 500 °F [260 °C]. Optionally available are ANSI or DIN flanges, and



Packing Gland/ Ball Valves

retractable packing glands with 1 1/4 inch NPT or flanged connections. The ST98 insertion flow meter is offered in three standard element lengths of 6, 12, or 21 inches [152, 305 or 533 mm], which are field adjustable for final insertion depth to match your application. Longer and fixed insertion lengths, and all-welded process connections are also available upon request. High temperature service model ST98HT is available as a 1 inch male NPT or flanged in fixed insertion lengths up to 60 inches [1524 mm]. Adjustable insertion length requires retractable packing gland configuration.

For the ST98L in-line model, the standard process connections are male or female NPT and ANSI or DIN flanges. The flow tube or pipe length is 9-times its nominal diameter (e.g. a 1 inch pipe model will have a 9 inch long flow tube). Additionally, ST98L may be supplied with built-in Vortab® flow conditioners to reduce straight-run requirements and eliminate swirl and distorted flow profiles.

FCI's World Class Calibration Ensures Installed Accuracy

ST100 Series models are tested and calibrated to rigorous standards so that you get the instrument that does the job specified. To design and produce the highest quality flow instrumentation, FCI operates a world-class NIST traceable flow calibration laboratory with more than 17 flow stands certified to meet such stringent standards as MIL-STD 45662A and ANSI/NCSL Z-540.

To achieve the highest possible accuracy in ST100 Series, FCI utilizes these precision flow stands to flow actual gases and reference fluids matched to the temperature and process conditions of your application. Further utilizing the extensive flow laboratory capabilities, FCI has developed an all new, patent pending and scientifically engineered SpectraCal gas equivalency algorithm as an economical alternative to actual gas calibration.

Other suppliers are often limited only to air calibrations and rely on non-field tested or un-validated theoretical equivalencies for other gases and gas mixtures. This procedure can be inadequate and create measurement and output errors well outside published specifications. FCl calibration capabilities are un-matched in the industry, providing you with total confidence that your installation meets its published specifications and your application needs.

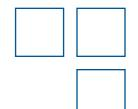
More than 18 precision flow stands to match NIST traceable fluids, process conditions, flow rates and line sizes specified in your application.







ST98 Special Configurations



ST98HP - High and Ultra High Purity Applications

For gas applications in pharmaceutical, biotech, food, beverage, semiconductor, or other industries where high purity finishes are required, the model ST98HP is the solution. The ST98HP provides all of the standard features and options of the ST98, combined with electropolish finishes and sanitary process connections. ST98HP is available for line sizes 3/4 inch through 4 inches. The ST98HP is offered in two versions:

- **High Purity** 15Ra finish with a sanitary flange mated to a 316L inline flow tube. The flow tube can be specified for either butt weld or sanitary flanged process connections.
- Ultra High Purity 10Ra finish with a VCR connector mated to a 316L in-line flow tube. The flow tube can be specified for either butt weld or sanitary flanged process connections.

ST98B - Compressed Air/

for

compressed air, air, or nitrogen, FCI

manufactures the ST98B models as

standardized configurations of the

ST98. The pre-configured and calibrated

ST98B is easy to order and stocked for

air, is calibrated for a range of 6 to 600

SFPS [1.8 to 183 NMPS]. Model ST98B-

Model ST98B-CA, for compressed

applications

Air / Nitrogen

Specifically

quick delivery.



ST98HP is engineered for High Purity applications.



The ST98HP for Ultra High Purity applications has a 10Ra finish.



Standardized ST98B models are pre-configured and calibrated for compressed air / air or nitrogen.

AN, for air or nitrogen, is calibrated for 1.25 to 125 SFPS [0.4 to 38 NMPS]. The insertion element has a 3/4 inch diameter (with -FP element) and is offered in two U-lengths; 6 inch [152 mm] and 12 inch [395mm] with male NPT compression fitting and Teflon ferrule for field adjustment to the final insertion depth. The flow meter's transmitter housing is the NEMA 4 [IP66] carbon steel box, and can be ordered as a blind unit or with LCD digital display, in an integral or remote configuration. All other specifications of the ST98 insertion are standard.

ST98 Special Treatments, Options and Accessories

Fluid Components International is committed to providing solutions for even the toughest application challenges. FCI has engineered a variety of options and accessories for ST98 models to perform in extraordinary conditions — just a few examples are shown here. Contact FCI with any special needs or for engineered solutions to your specific application.

Vortab Flow Conditioners For plant conditions with limited piping straight-run or significant flow disturbances, FCI ensures accurate and repeatable measurements using Vortab flow conditioners. The patented, proven Vortab technology is widely recommended by industry experts to be the single most effective solution for flow conditioning and flow straightening. FCI is the only thermal dispersion flow technology provider authorized to provide Vortab flow conditioners with its products.



Vortab® Flow Conditioners ensure accurate and repeatable flow performance.

Sun and Wind Enclosure Shades

In outdoor installations with constant heat, glaring sun or blowing sand, special sun shades provide additional protection to ensure reliability and operations of the transmitter electronics and the LCD digital display when used with remote enclosures.



A sun and wind shade will help protect the remote transmitter.


■ Element Coatings and Materials

For service in highly corrosive gases or with erosive particulates, FCI can provide special coatings and wetted materials to protect the element and provide longer service life. Examples include Kynar, Tantalum, and Chromium Carbide.



Protective coatings are available for highly corrosive and erosive environments.

ST98 Series Features



ST98 Series Mass Flow Meter General Specifications

Instrument

Flow Range

ST98 Insertion Flow Element: 0.75 SFPS to 600 SFPS I0.21 NMPS to 172 NMPSI

ST98L In-Line Flow Accessory: 0.0062 SCFM to 1850 SCFM

[0.01 Nm3/h to 3,140 Nm3/h]

Air at standard conditions; 70 °F and 14.7 psia [0 °C and 1013,25 bar (a)]

 Media: All gases that are compatible with the flow element material

Accuracy

Flow: ±1% reading, 0.5% full scale standard accuracy

Temperature: ± 2 °F [± 2 °C] (display only, flow rate must be greater

than 5 AFPS [1,5 m/sec])

Special higher accuracy calibration options available; contact FCI

Repeatability

Flow: ±0.5% reading

Temperature: ±1 °F [±1 °C] (flow rate must be greater than 5 AFPS)

■ Temperature Coefficient

With optional temperature compensation. Valid from 10% to 100%

of full scale calibration.

Flow: Maximum ±0.015% of reading / °F up to 850 °F

[$\pm 0.03\%$ of reading/°C up to 454°C]

Turndown Ratio

Standard: Factory set and field adjustable from 10:1 to 100:1 within calibrated flow range

Temperature Compensation

Standard: $\pm 30 \,^{\circ}F \, [\pm 16 \,^{\circ}C]$ Optional: $\pm 100 \,^{\circ}F \, [\pm 55 \,^{\circ}C]$

Agency Approvals

FM, ATEX, CSA, CRN, IEC, CPA, NEPSI, GOST/RTN, CE, PED (system approvals) †

■ Calibration: Performed on NIST traceable equipment

MTBF (calculated): 110 years

Flow Element

Material of Construction

All-welded 316L stainless steel; Hastelloy-C optional

Operating Pressure

Metal ferrule: 250 psig [17 bar(g)] **Teflon ferrule:** 150 psig [10 bar(g)]

Operating Temperature (Process)

ST98 Insertion Style:

-40 °F to 350 °F [-40 °C to 177 °C] (optional) -40 °F to 500 °F [-40 °C to 260 °C]

ST98 HT Insertion Style (High Temperature Service): *†

-40 °F to 850 °F [-40 °C to 454 °C]

ST98L In-Line Style:

-40 °F to 257 °F [-40 °C to 125 °C]

ST98 Insertion Flow Element Process Connection:

3/4 " or 1 " male NPT stainless steel compression fitting: adjustable Teflon ferrule; 150 psig [10 bar(g)] and 200 °F [93 °C] max., or metal ferrule; 250 psig [17 bar(g)] and 350 °F [177 °C] max.; thread-on flange optional; 1 1/4 " male NPT or flanged retractable packing gland optional *

Insertion Length: Field adjustable lengths -

1" to 6" [25 to 152 mm] 1" to 12" [25 to 305 mm] 1" to 21" [25 to 533 mm] Custom lengths optional*

ST98L In-Line Flow Tube

Insertion flow element is threaded and keyed in an in-line flow tube, calibrated and supplied as a spool-piece; accessories include low flow injection tubes and built-in Vortab flow conditioners for optimum low flow rangeability and performance

Size: 1" diameter tubing; 1", 1 1/2" or 2" schedule 40 pipe

Length: 9 nominal diameters

Process Connection: Female NPT, male NPT,

ANSI or DIN Flanges

Option: Flanges sized for flow tube

Remote Transmitter Configuration: Transmitter may be mounted remotely from flow element using interconnecting cable (up to 1000' [300 m])*

Flow Transmitter

• Operating Temperature: 0 °F to 140 °F [-18 ° to 60 °C]

Input Power: 85 Vac to 265 Vac or 22 Vdc to 30 Vdc, 7 Watts maximum, 230 mA maximum

Outputs

Analog: Single output selectable as 4-20 mA** (700 Ω max. load), 1-5 Vdc, 0-10 Vdc or 0-5 Vdc. (Vdc: 100K Ω min. load)

** With fault indication per NAMUR, NE43 guideline: field selectable for high (≥21.6 mA) or low (≥3.75 mA) output signal is isolated from input power on AC Powered mode only)

Digital: Standard: RS232C Serial I/O

Optional: HART, full two-way communications*; PROFIBUS, DP Profile 3 (Certification #Z01212)

Digital Display (optional): LCD, 2 line/16 character per line, indicating flow rate and process temperature and/or totalized flow

Other Options

■ Vortab Flow Conditioners:

Model ST98L (in-line) can be provided and system calibrated with Vortab flow conditioners; refer to FCI+Vortab literature and contact FCI

- Model FC88: Hand-held, portable FCI flow meter field programmer; attach to ST98 I/O port for instrument set-up and trouble shooting
- * Some configuration restrictions apply to ST98HT configured for 850 °F [454 °C] service. These include, but may not be limited to the following: Must select remote transmitter configuration. Insertion element is fixed length with 1" male NPT or adjustable with selection of packing gland. Contact FCI for more information.
- † Agency approvals for 850 °F [454 °C] version pending. Contact FCI for current availability.

Enclosures

	For Integral Configurations (Flow Meter/Transmitter Together)			
Ordering Code Number	A	1	В	
Туре	Carbon Steel Box	Aluminum Box	Aluminum Round	
Temperature	0°F to 140°F [-18°C to 60°C]	0°F to 140°F [-18°C to 60°C]	0°F to 140°F [-18°C to 60°C]	
Environmental Rating	NEMA 4, IP66	NEMA 4X, IP66	NEMA 4X, IP66	
Installation Area Rating (System Appvls)				
FM/CSA	NI, Class I, Div 2, Groups A,B,C, D; S, Class II,Div 2, Groups F,G; S, Class III, Div 2	NI, Class I, Div 2, Groups A,B,C, D S, Class II,Div 2, Groups F,G S, Class III, Div 2	XP, Class I, Div 1, Groups B,C,D DIP, Class II/III, Div 1, Groups E,F,G	
ATEX	N/A	N/A	II 2 G Ex d IIC T6T1 II 2 D Ex tD A21 IP66 T85 °C T450 °C	
IECEx	N/A	N/A	Ex d IIC T6 or T5 Tamb (Housing) = -40 to +40°C, T6 Tamb (Housing) = -40 to +60°C, T5 Tp (Sensing Element) = -40 to +177°C	

	For Remote Configurations * (Flow Meter Element Separated from Transmitter)				
Ordering Code	Element	Transmitter	Transmitter	Transmitter	Transmitter
Number	C, 2, D or E	С	2	D	Е
Туре	Aluminum	Carbon Steel Box	Aluminum Box	Aluminum Round	Panel Mount
Temperature	0°F to 140°F [-18°C to 60°C]	0°F to 140°F [-18°C to 60°C]	0°F to 140°F [-18°C to 60°C]	0°F to 140°F [-18°C to 60°C]	0°F to 140°F [-18°C to 60°C]
Environmental Rating	NEMA 4, IP67	NEMA 4, IP66	NEMA 4X, IP66	NEMA 4X, IP66	None
Installation Area Rating (System Appvls)					
FM/CSA	XP, Class I, Div 1, Groups B,C,D DIP, Class II/III, Div 1, Groups E,F,G	NI, Class I, Div 2, Groups A,B,C, D S, Class II,Div 2, Groups F,G S, Class III, Div 2	NI, Class I, Div 2, Groups A,B,C, D S, Class II,Div 2, Groups F,G S, Class III, Div 2	XP, Class I, Div 1, Groups B,C,D DIP, Class II/III, Div 1, Groups E,F,G	N/A
ATEX	II 2 G Ex d IIC T6T1 II 2 D Ex tD A21 IP67 T85 °CT450 °C	N/A	N/A	II 2 G Ex d IIC T6T1 II 2 D Ex tD A21 IP66 T85 °C T450 °C	N/A
IECEx	Ex d IIC T6 or T5 Tamb (Housing) = -40 to +40°C, T6 Tamb (Housing) = -40 to +60°C, T5 Tp (Sensing Element) = -40 to +177°C	N/A	N/A	Ex d IIC T6 or T5 Tamb (Housing) = -40 to +40°C, T6 Tamb (Housing) = -40 to +60°C, T5 Tp (Sensing Element) = -40 to +177°C	N/A

More Air / Gas Mass Flow Meter Solutions

In addition to the ST98 Series, FCI manufactures a broad line of thermal dispersion flow meter products for industrial and plant applications. From general-purpose air flow measurement to special-function, mixed gas flare flows; from small line sizes to the largest stacks and ducts, FCI has the selection to best solve your applications and ensure optimum solutions. Contact your local FCI representative or visit www.fluidcomponents.com for detailed product information and specifications on these products.



ST50/ST51 models are compact and economical, yet full featured meters designed for air, compressed air and nitrogen applications.



ST75/ST75V is a compact, in-line meter with extensive standard features that is the economical, easy-to specify alternative to other maintenance intensive flow technologies.



ST100 Series is industry's most advanced gas flow meters. All gases, flow, temperature and pressure, multiple outputs, bus communications, graphical display, multiple calibrations, VeriCal, onboard data logger, and more.



MT Series "multi-point" flow measuring systems can be configured with two (2) to sixteen (16) flow sensing elements to optimize measurements within the largest of pipe and duct sizes.



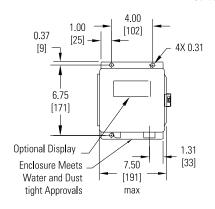
■ FLT93 Series are the industry's leading flow switch. Ultra rugged, highly repeatable for all gases and liquids. FS10A flow monitor is specifically designed for use in analyzers and sampling systems.

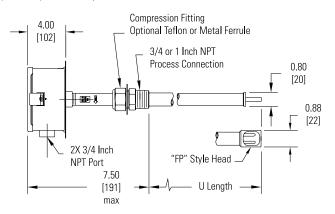


Model ST98 Insertion Flow Meter

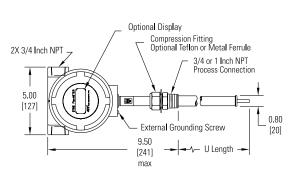
Integral Transmitter

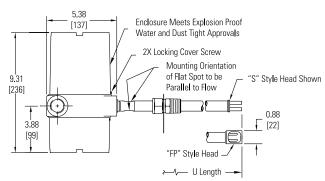
NEMA 4 Carbon Steel (Standard) or NEMA 4X, Aluminum





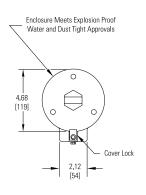
Hazardous Locations, Aluminum

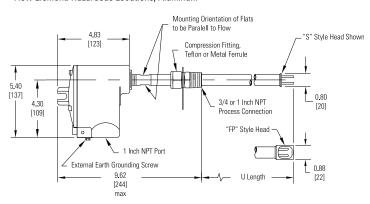




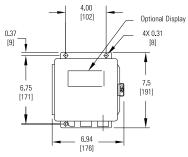
Remote Configuration

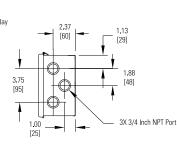
Flow Element: Hazardous Locations, Aluminum

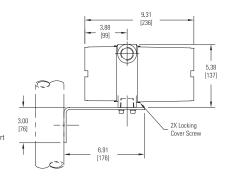


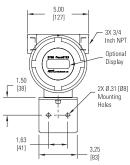


Enclosure: NEMA 4 Carbon Steel or NEMA 4X Aluminum





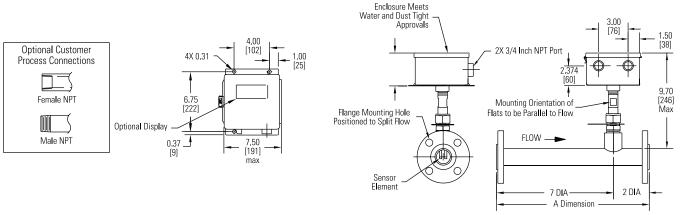




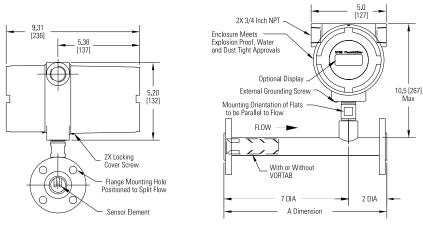
Model ST98L In-Line Flow Meter

Integral Transmitter

NEMA 4 Carbon Steel (Standard) or NEMA 4X, Aluminum



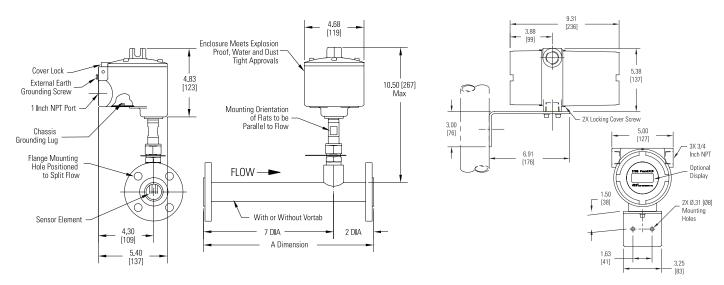
Hazardous Locations, Aluminum



Note: Optional flange connections are shown for reference only. Standard process connection is male NPT.

Remote Configuration

Flow Element: Hazardous Locations, Aluminum Transmitter: See Remote Configurations for ST98 Insertion Flowmeter









Locally Represented By:

Visit FCI online at www.FluidComponents.com | FCI is ISO 9001:2000 and AS9100 Certified

FCI World Headquarters

1755 La Costa Meadows Drive | San Marcos, California 92078 USA **Phone:** 760-744-6950 **Toll Free (US):** 800-854-1993 **Fax:** 760-736-6250

FCI Europe

Persephonestraat 3-01 | 5047 TT Tilburg, The Netherlands | **Phone:** 31-13-5159989 **Fax:** 31-13-5799036

FCI Measurement and Control Technology (Beijing) Co., LTD $\,|\,$ www.fluidcomponents.cn

Room 107, Xianfeng Building II, No.7 Kaituo Road, Shangdi IT Industry Base, Haidian District | Beijing 100085, P. R. China

Phone: 86-10-82782381 **Fax:** 86-10-58851152

1213 4K Doc No. 02MK011469L