

DANE COUNTY DEPARTMENT of PUBLIC WORKS, HIGHWAY and TRANSPORTATION

County Executive Joseph T. Parisi 1919 Alliant Energy Center Way • Madison, Wisconsin 53713 Phone: (608) 266-4018 • Fax: (608) 267-1533 Commissioner / Director Gerald J. Mandli

May 12, 2015

ATTENTION ALL REQUEST FOR BID (RFB) HOLDERS

RFB NO. 315029 - ADDENDUM NO. 1

WOOD GRINDING EQUIPMENT

DANE COUNTY LANDFILL SITE #2

7102 U.S. HIGHWAY 12 & 18

MADISON, WISCONSIN

<u>BIDS, PROPOSALS DUE</u>: Thursday, May 21, 2015, 2:00 PM. DUE DATE AND TIME ARE NOT CHANGED BY THIS ADDENDUM

This Addendum is issued to modify, explain or clarify the original Request for Bid (RFB) and is hereby made a part of the RFB. Bidders must acknowledge this addendum on the bid form.

PLEASE MAKE THE FOLLOWING CHANGES:

1. Page 5 – Standard Terms and Conditions

Remove Page 5; replace with new Page 5, issued with this Addendum. The revised page is marked "Addendum No. 1". The new page changes "Purchasing Division" to "Solid Waste Division" in Section 8.1

2. Pages 16 and 17 – Detailed Specifications Bid Forms

Remove Pages 16 and 17; replace with new Pages 16 and 17, issued with this Addendum. These revised pages are marked "Addendum No. 1". The new pages correct the orientation of the discharge conveyor to 90 degrees as shown on the plans.

3. Pages 16 – Detailed Specifications Bid Form

Clarification: Cold weather package consists of a heating element for the hydraulic fluid tank.

4. Sheets E202, E600, E800 – Motor Control Center Location

Add Sheets E202, E600, and E800 from RFB 315011 CONSTRUCT C&D MATERIALS RECOVERY FACILITY. These sheets have been included to provide details on the motor control center (MCC) location for the wood grinding equipment and the available fault currents for the equipment. Feeder conductors to MCC to be installed under another project (RFB 315011). Connections from MCC to wood grinding equipment are to be completed under this project (RFB 315029). Complete plans and specifications for the planned building modifications (RFB 315011) may be obtained by downloading the bid documents from countyofdane.com/pwbids

5. Sheets S100 and S300 – Discharge Conveyor Height

Add Sheets S100 and S300 from RFB 315011 CONSTRUCT C&D MATERIALS RECOVERY FACILITY. These sheets have been included to provide details on the wall height that the wood grinder discharge conveyor must reach over. Complete plans and specifications for the planned building modifications (RFB 315011) may be obtained by downloading the bid documents from <u>countyofdane.com/pwbids</u>

6. SECTION 11 90 01 – Horizontal Wood Grinder Specifications

Add PART 2.01 B: Screen shall be 3" square-hole (standard) screen or equal.

If any additional information about this Addendum is needed, please contact Mike Rupiper at (608) 266-4990, or <u>rupiper.michael@countyofdane.com</u>

Enclosures:

Page 5 Page 16 Page 17 Sheet E202 Sheet E600 Sheet E800 Sheet S100 Sheet S300

Addendum No. 1 RFB No. 315029 1.0 APPLICABILITY: The terms and conditions set forth in this document apply to Requests for Proposals (RFP), Bids and all other transactions whereby the County of Dane acquires goods or services, or both.

1.1 ENTIRE AGREEMENT: These Standard Terms and Conditions shall apply to any contract, including any purchase order, awarded as a result of this request. Special requirements of a resulting contract may also apply. Said written contract with referenced parts and attachments shall constitute the entire agreement, and no other terms and conditions in any document, acceptance, or acknowledgment shall be effective or binding unless expressly agreed to in writing by the County. Unless otherwise stated in the agreement, these standard terms conditions supersede any other terms and/or conditions applicable to this agreement.

1.2 DEFINITIONS: As used herein, "vendor" includes a provider of goods or services, or both, who is responding to an RFP or a bid, and "bid" includes a response to either an RFP or a bid.

2.0 SPECIFICATIONS: The specifications herein are the minimum acceptable. When specific manufacturer and model numbers are used, they are to establish a design, type of construction, quality, functional capability or performance level, or any combination thereof, desired. When alternates are proposed, they must be identified by manufacturer, stock number, and such other information necessary to establish equivalency. Dane County shall be the sole judge of equivalency. Vendors are cautioned to avoid proposing alternates to the specifications that may result in rejection of their bid.

3.0 DEVIATIONS AND EXCEPTIONS: Deviations and exceptions from terms, conditions, or specifications shall be described fully on the vendor's letterhead, signed, and attached to the bid. In the absence of such statement, the bid shall be accepted as in strict compliance with all terms, conditions, and specifications and vendor shall be held liable for injury resulting from any deviation.

4.0 QUALITY: Unless otherwise indicated in the request, all material shall be first quality. No pre-owned, obsolete, discontinued or defective materials may be used.

5.0 QUANTITIES: The quantities shown herein are based on estimated needs. The County reserves the right to increase or decrease quantities to meet actual needs.

6.0 DELIVERY: Deliveries shall be FOB destination freight prepaid and included unless otherwise specified. County will reject shipments sent C.O.D. or freight collect.

7.0 PRICING: Unit prices shown on the bid shall be the price per unit of sale as stated on the request or contract. For any given item, the quantity multiplied by the unit price shall establish the extended price, the unit price shall govern in the bid evaluation and contract administration.

7.1 Prices established in continuing agreements and term contracts may be lowered due to market conditions, but prices shall not be subject to increase for the term specified in the award. Vendor shall submit proposed increases to the contracting department thirty (30) calendar days before the proposed effective date of the price increase. Proposed increases shall be limited to fully documented cost increases to the vendor that are demonstrated to be industry wide. Price increases may not be granted unless they are expressed in bid documents and contracts or agreements.

7.2 Submission of a bid constitutes bidder's certification that no financial or personal relationship exists between the bidder and any county official or employee except as specially set forth in writing attached to and made a part of the bid. The successful bidder shall disclose any such relationship which develops during the term of the contract.

8.0 ACCEPTANCE-REJECTION: Dane County reserves the right to accept or reject any or all bids, to waive any technicality in any bid submitted and to accept any part of a bid as deemed to be in the best interests of the County. Submission of a proposal or a bid constitutes the making of an offer to contract and gives the County an option valid for 60 days after the date of submission to the County.

8.1 Bids **MUST** be dated and time stamped by the Dane County Solid Waste Division Office on or before the date and time that the bid is due. Bids deposited or time stamped in another office will be rejected. Actual receipt in the office of the Solid Waste division is necessary; timely deposit in the mail system is not sufficient. THERE WILL BE NO EXCEPTIONS TO THIS POLICY.

9.0 METHOD OF AWARD: Award shall be made to the lowest responsible responsive vendor conforming to specifications, terms, and conditions, or to the most advantageous bid submitted to the County on a quality versus price basis.

10.0 ORDERING/ACCEPTANCE: Written notice of award to a vendor in the form of a purchase order or other document, mailed or delivered to the address shown on the bid will be considered sufficient notice of acceptance of bid. A formal contract containing all provisions of the contract signed by both parties shall be used when required by the Dane County Purchasing Division.

11.0 PAYMENT TERMS AND INVOICING: Unless otherwise agreed, Dane County will pay properly submitted vendor invoices within thirty (30) days of receipt of goods and services. Payment will not be made until goods or services are delivered, installed (if required), and accepted as specified. Invoices presented for payment must be submitted in accordance with instructions contained on the purchase order.

11.1 NO WAIVER OF DEFAULT: In no event shall the making of any payment or acceptance of any service or product required by this Agreement constitute or be construed

Bid Forms Submit With Bid

Technical Specifications

Bidder shall complete every space in the area provided with either a check mark to indicate the item being bid is exactly as specified (Complies), or deviates from bid specification (Does Not Comply). Any deviation from the minimum specifications stated herein must be identified in detail on the form provided and must include a description of how the proposed item/s differ from the bid requirements, along with detailed justification for such deviation. Bidder shall include photos and schematics as necessary, for complete clarification.


The specifications describe an acceptable unit. Minor variations in specification may be accepted if, in the opinion of County staff, they do not adversely affect the quality, maintenance or performance of the equipment. Dane County reserves the right to accept or reject any and all bids, to waive informalities and to choose the bid that best meets the specifications and needs of the County.

Base Bid: 350 HP Stationary Wood Grinding Equipment		
Manufacturer:		Does Not
Model #:	Complies	Comply
350 HP premium efficiency TEFC electric motor with automatic load regulation, motor control center, solid state soft start (600 amp)		
50 HP hydraulic system to operate infeed conveyor, powerfeed drum, and other systems		
3-Phase, 480 volt, 60 Hz		
Steel slat infeed conveyor with dual hydraulic drives (66" W x 16' L) High torque powerfeed with serrated traction plates and dual hydraulic drives (32" D x 66" W)		
Hydraulic powerfeed shock kit		
Gap-less infeed transition and patented Slab Ramp adjustable shear plane		
Down-cut mill designed for precise particle size and texture control		
Indexable rotor with 28 two-bolt tooth mounts		
Monitoring system		
Hydraulic screen installation system with shear pin protection		
Grinding chamber water injection dust control system		
90 degree discharge conveyor with magnetic head pulley (48" W) and full-length roller-bed collection conveyor (48" W x 28' L)		
3" Forestry baffled square hole screen		
Hardfaced indexable teeth (single hardface overlay per side, 2 bolts)		
Infeed dust hood		
Wireless remote control system		
Cross-belt magnetic conveyor		
Grinder sub-frame lift kit (12" H)		
Cold weather package		

If no variations are listed, it will be assumed that all specifications are met

Alternate Bid #1: 500 HP Stationary Wood Grinding Equipment Manufacturer: Model #:	Complies	Does Not Comply
500 HP premium efficiency TEFC electric motor with automatic load		
regulation, motor control center, solid state soft start (900 amp) 3-Phase, 480 volt, 60 Hz		
90 HP hydraulic system to operate infeed conveyor, powerfeed drum, and other systems		
Hydraulic oil cooler		
Domed slat infeed conveyor with dual hydraulic drives (66" W x 16" L)		
High torque powerfeed with serrated chevron cleats and internal radial piston drive (32" D x 66" W)		
Concentric powerfeed lift with proportional hydraulic pressure system		
Gap-less infeed transition and patented Slab Ramp adjustable shear plane		
Down-cut mill designed for precise particle size and texture control		
Replaceable mount rotor with 28 indexable teeth (42" D x 66" W)		
Hydraulic screen installation system with shear pin protection		
Grinding chamber water injection dust control system		
Digital control system with advanced monitoring and diagnostics		
Wireless remote control system		
90 degree discharge conveyor (48" W) and full-length roller-bed		
collection conveyor (48" W x 28' L)		
Cross-belt magnetic conveyor		
Magnetic head pulley (12" D x 48" W)		

Alternate Bid #2: 700 HP Stationary Wood Grinding Equipment		
Manufacturer:		Does Not
Model #:	Complies	Comply
700 HP premium efficiency TEFC electric motor with automatic load		
regulation, motor control center, solid state soft start (1200 amp)		
3-Phase, 480 volt, 60 Hz		
90 HP hydraulic system to operate infeed conveyor, powerfeed drum, and		
other systems		
Hydraulic oil cooler		
Domed slat infeed conveyor with dual hydraulic drives (66" W x 16" L)		
High torque powerfeed with serrated chevron cleats and internal radial		
piston drive (32" D x 66" W)		
Concentric powerfeed lift with proportional hydraulic pressure system		
Gap-less infeed transition and patented Slab Ramp adjustable shear plane		
Down-cut mill designed for precise particle size and texture control		
Replaceable mount rotor with 28 indexable teeth (42" D x 66" W)		
Hydraulic screen installation system with shear pin protection		
Grinding chamber water injection dust control system		
Digital control system with advanced monitoring and diagnostics		
Wireless remote control system		
90 degree discharge conveyor (48" W) and full-length roller-bed		
collection conveyor (48" W x 28' L)		
Cross-belt magnetic conveyor		
Magnetic head pulley (12" D x 48" W)		



1 WTS NEW TIPPING FLOOR PLAN - NEW ELECTRICAL

SCS ENGINEERS 2830 DAIRY DRIVE MADISON, WI 53718-6751 PHONE: (608) 224-2830

> • JDR ENGINEERING, INC. 5525 NOBEL DRIVE **SUITE 110** MADISON, WI 53711

ph:608.277.1728 fax:608.271.7046 JDR Project No. 150012 CONSTRUCTION AND DEMOLITION WASTE RECYCLING FACILITY 7102 US HIGHWAY 12/18 MADISON, WISCONSIN

DANE COUNTY DEPARTMENT OF PUBLIC WORKS SOLID WASTE DIVISION 1919 Alliant energy center way MADISON, WI 53713

PROCCESS AND CIVIL ENGINEER: SCS ENGINEERS 2830 DAIRY DRIVE ADISON, WI 53718-6751 (608) 224-2830

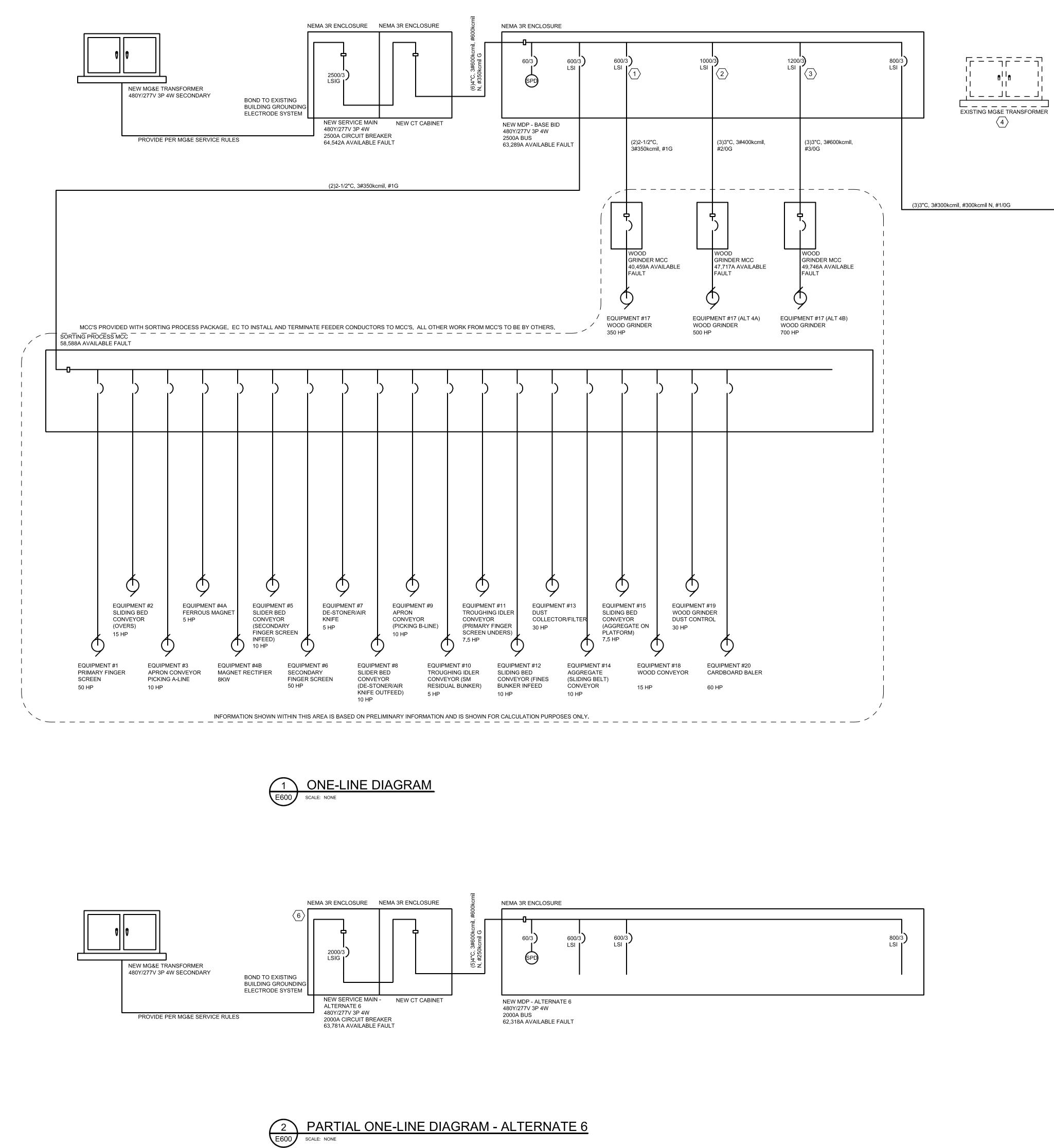
ARCHITECT: DORSCHNER ASSOCIATES, INC. 849 E. WASHINGTON AVE., SUITE 112 MADISON, WI 53703

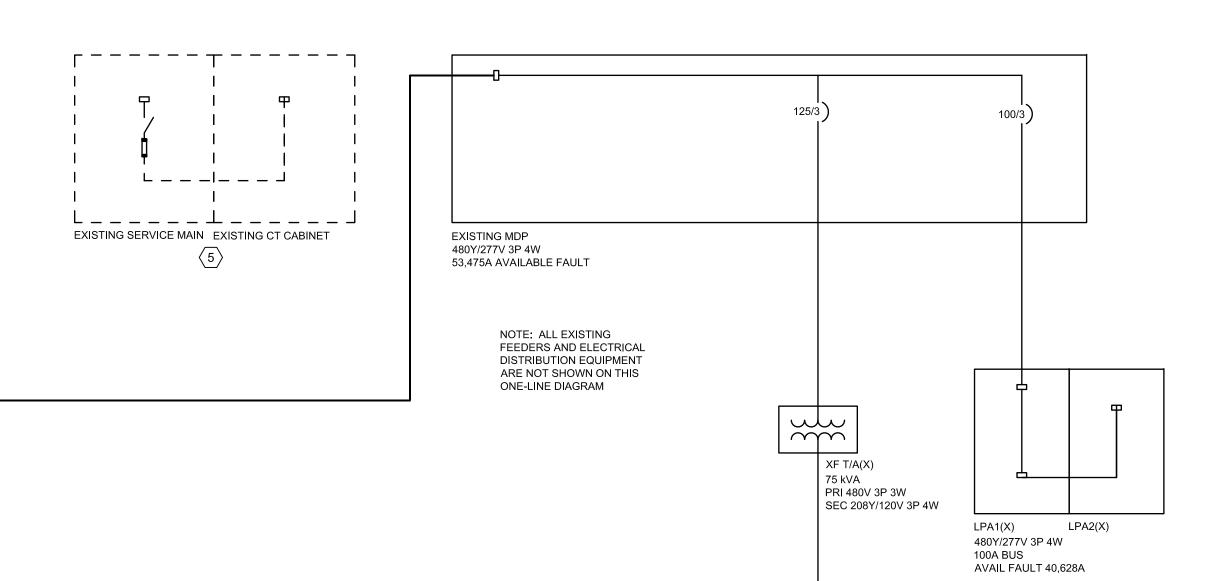
STRUCTURAL ENGINEER: PIERCE ENGINEERS, INC. O WEST MIFFLIN ST., SUITE 205 ADISON, WI 53703

MECHANICAL, ELECTRICAL, PLUMBING DESIGN JDR ENGINEERING, INC. 5525 NOBEL DRIVE, SUITE 110 MADISON, WI 53711

REVISION	DATE	BY	TITLE
	[
PROJECT	NO.		25214236.00
DRAWN:			04/28/15
REVISED:			04/28/15
DRAWN B			JDR
CHECKED			JDR
APPROVED) BY:		
			UMENTS 04/28/15
PA			OOR PLANS - 'RICAL
	SHE	ETI	NUMBER

E202





RPA1(X) RPA2(X) 208Y/120V 3P 4W 400A BUS

AVAIL FAULT 10,531A

GENERAL NOTES:

1. DASHED LINES INDICATE EQUIPMENT TO BE REMOVED.

2. LIGHTER LINES INDICATE EXISTING EQUIPMENT TO REMAIN. 3. HEAVIER LINES INDICATE NEW EQUIPMENT.

4. SEE SHEET E800 FOR LOAD SCHEDULES AND PRELIMINARY FAULT CURRENT CALCULATIONS.

KEYED NOTES:

 $\langle 1 \rangle$ BASE BID TO INCLUDE CIRCUIT BREAKER AND ASSOCIATED WIRING FOR A 350 HP WOOD GRINDER.

 $\langle 2 \rangle$ ALTERNATE BID 4A TO INCLUDE CIRCUIT BREAKER AND ASSOCIATED WIRING FOR A 500 HP WOOD GRINDER IN LIEU OF THE 350 HP WOOD GRINDER.

(3) ALTERNATE BID 4B TO INCLUDE CIRCUIT BREAKER AND ASSOCIATED WIRING FOR A 700 HP WOOD GRINDER IN LIEU OF THE 350 HP WOOD GRINDER.

 $\langle 4 \rangle$ EXISTING UTILITY TRANSFORMER TO BE REMOVED BY MG&E. EC TO REMOVE TRANSFORMER PAD.

 $\langle 5
angle$ EXISTING EXTERIOR SWITCHGEAR AND ASSOCIATED EQUIPMENT PAD TO BE REMOVED BY EC.

6 ALTERNATE BID 6 TO INCLUDE 2000 AMP SERVICE EQUIPMENT AND FEEDERS AS INDICATED IN DETAIL 2/E600 IN LIEU OF 2500 AMP SERVICE EQUIPMENT.

SCS ENGINEERS 2830 DAIRY DRIVE MADISON, WI 53718–6751 PHONE: (608) 224–2830

> • JDR ENGINEERING, INC. 5525 NOBEL DRIVE **SUITE 110** MADISON, WI 53711

ph:608.277.1728 fax:608.271.7046 JDR Project No. 150012 CONSTRUCTION AND DEMOLITION WASTE RECYCLING FACILITY 7102 US HIGHWAY 12/18 MADISON, WISCONSIN

DANE COUNTY DEPARTMENT OF PUBLIC WORKS SOLID WASTE DIVISION 1919 ALLIANT ENERGY CENTER WAY MADISON, WI 53713

PROCCESS AND CIVIL ENGINEER: SCS ENGINEERS 2830 DAIRY DRIVE ADISON, WI 53718-6751 608) 224-2830

ARCHITECT: DORSCHNER ASSOCIATES, INC. 849 E. WASHINGTON AVE., SUITE 112 MADISON, WI 53703

STRUCTURAL ENGINEER: PIERCE ENGINEERS, INC. O WEST MIFFLIN ST., SUITE 205 MADISON, WI 53703

MECHANICAL, ELECTRICAL, PLUMBING DESIGN JDR ENGINEERING, INC. 5525 NOBEL DRIVE, SUITE 110 MADISON, WI 53711

REVISION	DATE	BY	TITLE
PROJECT	NO.		25214236.00
DRAWN:		_	04/28/15
REVISED:			04/28/15
DRAWN B			JDR
CHECKED			JDR
APPROVED) BY:	_	
			UMENTS 04/28/15
			DIAGRAM RICAL
	SHE	ETI	NUMBER

E600

	EWN	MD)P	,		ERN			48)					EW M	DP		ALTE		- E	4 A	٨			
MOU	M OUTDOOR In ting floc FROM NEW E)R	ABINET		BUS /	S 480Y, AMPS 2 RAL 100	2500	3P 4W		MAIN	65,000 BKR MLO STANDARD			MOUN	OUTDOORS I ting floor F ROM New C	t cabine	Т	BUS /	\$ 480Y/277V AMPS 2500 RAL 100%	3P 4W		MAIN	65,000 BKR MLO STANDARD		
СКТ	BREAKER						L	OAD KV	Ά					СКТ	BREAKER				L	OAD K	VA 🛛				
#	TRIP/POLE	S CIR	RCUIT E	DESCRIPTIO	1		A	В	С	FEEDER RACEWAY	AND CONDUC	TORS		#	TRIP/POLES		DESCRIPTIO	N	Α	В	C	FEEDER RACEWAY	Y AND CONDUC	TORS	
1 2 3 4 5 6	800/3 600/3 1200/3 400/3 400/3 60/3	MC MC SP	C SOR C WOO ACE ACE	DARD EXIST TING PROC D GRINDER	ESS MCC		52.5 130 230 0 0	52.6 130 230 0 0	52.5 130 230 0 0	(3)3"C,3#300kd (2)2–1/2"C,3# (3)3"C,3#600kd	350kcmil,#1G			1 2 3 4 5 6	800/3 600/3 1000/3 400/3 400/3 600/3	MCC SC	30ARD EXIST ORTING PROC OOD GRINDEF	ESS MCC	52.5 130 164 0 0 0	52.6 130 164 0 0	52.5 130 164 0 0	(3)3"C,3#300kd (2)2-1/2"C,3# (3)3"C,3#400kd	350kcmil,#1G		
			TOTAL		D KVA BY	PHASE	413	413	413							тот	AL CONNECT	ED KVA BY	PHASE 346	346	346				
			(CONN KVA	CALC KVA	4				I	CONN KVA	CALC KVA					CONN KVA	CALC KVA	\ \				CONN KVA	CALC KVA	
	LIGHTIN LARGES OTHER RECEP KITCHE	ST MOT MOTOR TACLES	TOR RS S	0 690 417 0 0	0 863 417 0 0	(125% (125% (100% (50%) (N/A)	s) s) >10)		H C N D M T	ONTINUOUS EATING OOLING ONCONTINUOUS IVERSE ETERED DEMAND OTAL KVA ALANCED 3-PHA	1,480	12.5 0 0 0 338 1,720 2,070	(125%) (N/A) (N/A) (100%) (N/A) (125%)		LIGHTING LARGEST OTHER M RECEPTAC KITCHEN	OTORS CLES	0 491 417 0 0	0 613 417 0 0	(125%) (125%) (100%) (50%>10) (N/A)		HE CC NG DI MI TC	ONTINUOUS EATING OOLING ONCONTINUOUS IVERSE ETERED DEMAND DTAL KVA ALANCED 3-PHA	1,280	12.5 0 0 0 338 1,470 1,770	(125%) (N/A) (N/A) (100%) (N/A) (125%)

FAULT CURRENT SCHEDULE - ALTERNATE 4B

DEVICE	FAULT	AIC RATING	L-N VOLTS	UTILITY	FED FROM		FEEDER
				FAULT	DEVICE	FAULT	SIZE
NEW MG&E TRANSFORMER	70,227	100,000	277V	65,000			
NEW SERVICE MAIN	66,167	100,000	277V	60,911	NEW MG&E TRANSFORMER	65,000	(6)#600kcmil
NEW CT CABINET	65,834	100,000	277V	60,576	NEW SERVICE MAIN	60,911	(6)#600kcmil
NEW MDP - ALTERNATE 4B	64,919	65,000	277V	59,654	NEW CT CABINET	60,576	(6)#600kcmil
EXISTING MDP	54,624	65,000	277V	50,829	NEW MDP - ALTERNATE 4B	59,654	(3)#300kcmil
LPA1(X)	41,237	42,000	277V	39,114	EXISTING MDP	50,829	#3
LPA2(X)	37,692	42,000	277V	35,931	LPA1(X)	39,114	#3
XF T/A(X)	10,601	22,000	120V	10,529	EXISTING MDP	50,829	#1
RPA1(X)	10,550	22,000	120V	10,478	XF T/A(X)	10,529	#600kcmil
RPA2(X)	10,470	22,000	120V	10,399	RPA1(X)	10,478	#600kcmil
SORTING PROCESS MCC	62,510	65,000	277V	57,496	NEW MDP - ALTERNATE 4B	59,654	(2)#350kcmil
WOOD GRINDER MCC	49,746	65,000	277V	45,286	NEW MDP - ALTERNATE 4B	59,654	(3)#600kcmil

FAULT CURRENT SCHEDULE - ALTERNATE 4A

DEVICE	FAULT	AIC RATING	L-N VOLTS	UTILITY	FED FROM		FEEDER
				FAULT	DEVICE	FAULT	SIZE
NEW MG&E TRANSFORMER	69,306	100,000	277V	65,000			
NEW SERVICE MAIN	65,236	100,000	277V	60,911	NEW MG&E TRANSFORMER	65,000	(6)#600kcmil
NEW CT CABINET	64,903	100,000	277V	60,576	NEW SERVICE MAIN	60,911	(6)#600kcmil
NEW MDP - ALTERNATE 4A	63,986	65,000	277V	59,654	NEW CT CABINET	60,576	(6)#600kcmil
EXISTING MDP	53,967	65,000	277V	50,829	NEW MDP - ALTERNATE 4A	59,654	(3)#300kcmil
LPA1(X)	40,890	42,000	277V	39,114	EXISTING MDP	50,829	#3
LPA2(X)	37,411	42,000	277V	35,931	LPA1(X)	39,114	#3
XF T/A(X)	10,590	22,000	120V	10,529	EXISTING MDP	50,829	#1
RPA1(X)	10,539	22,000	120V	10,478	XF T/A(X)	10,529	#600kcmil
RPA2(X)	10,459	22,000	120V	10,399	RPA1(X)	10,478	#600kcmil
SORTING PROCESS MCC	61,646	65,000	277V	57,496	NEW MDP - ALTERNATE 4A	59,654	(2)#350kcmil
WOOD GRINDER MCC	47,717	65,000	277V	44,275	NEW MDP - ALTERNATE 4A	59,654	(3)#400kcmil

NOU	OUTDOORS N ting floor FROM NEW C'	t cabine	T	BUS A	480Y, MPS 2 AL 100	500	3P 4W		MAIN	65,000 BKR MLO STANDARD		
ЖТ	BREAKER					L	OAD KV	A				
#	TRIP/POLES		DESCRIPTION			Α	В	C	FEEDER RACEWAY	AND CONDUC	TORS	
1 2 3 4 5 6	800/3 600/3 600/3 400/3 400/3 60/3	MCC SC	BOARD EXISTI ORTING PROCE DOD GRINDER	SS MCC		52.5 130 115 0 0	52.6 130 115 0 0 0	52.5 130 115 0 0 0	(3)3"C,3#300kc (2)2-1/2"C,3#3 (2)2-1/2"C,3#3 - - -	350kcmil,#1G	il N,#1/0G	
		тот	AL CONNECTE	D KVA BY I	PHASE	297	298	297				
			CONN KVA	CALC KVA						CONN KVA	CALC KVA	
	LIGHTING LARGEST OTHER M RECEPTA KITCHEN	otors Cles	0 344 417 0 0	0 430 417 0 0	(125% (125% (100% (50% (N/A)	() () •10)		H C N D	ONTINUOUS EATING OOLING ONCONTINUOUS IVERSE ETERED DEMAND	10 0 0 0 270	12.5 0 0 0 0 338	(125%) (N/A) (N/A) (100%) (N/A) (125%)
									OTAL KVA ALANCED 3-PHA	1,140 SE AMPS	1,290 1,550	_

DEVICE	FAULT	AIC RATING	L-N VOLTS	UTILITY	FED FROM	1	FEEDER
				FAULT	DEVICE	FAULT	SIZE
NEW MG&E TRANSFORMER	68,617	100,000	277V	65,000			
NEW SERVICE MAIN	64,542	100,000	277V	60,911	NEW MG&E TRANSFORMER	65,000	(6)#600kcmil
NEW CT CABINET	64,208	100,000	277V	60,576	NEW SERVICE MAIN	60,911	(6)#600kcmil
NEW MDP - BASE BID	63,289	65,000	277V	59,654	NEW CT CABINET	60,576	(6)#600kcmil
EXISTING MDP	53,475	65,000	277V	50,829	NEW MDP - BASE BID	59,654	(3)#300kcmil
LPA1(X)	40,628	42,000	277V	39,114	EXISTING MDP	50,829	#3
LPA2(X)	37,198	42,000	277V	35,931	LPA1(X)	39,114	#3
XF T/A(X)	10,582	22,000	120V	10,529	EXISTING MDP	50,829	#1
RPA1(X)	10,531	22,000	120V	10,478	XF T/A(X)	10,529	#600kcmil
RPA2(X)	10,451	22,000	120V	10,399	RPA1(X)	10,478	#600kcmil
SORTING PROCESS MCC	61,001	65,000	277V	57,496	NEW MDP - BASE BID	59,654	(2)#350kcmil
WOOD GRINDER MCC	40,998	65,000	277V	38,536	NEW MDP - BASE BID	59,654	(2)#350kcmil

	MOUTDOORS NTING FLOOR FROM NEW C	T CABINE	Т	VOLTS BUS AI NEUTR	MPS 2		3P 4W		MAIN	65,000 BKR MLO STANDARD		
кт	BREAKER					L	OAD KV	A				
#	TRIP/POLES		DESCRIPTION	l		Α	В	С	FEEDER RACEWAY	AND CONDUC	TORS	
1	800/3	SWITCHE	BOARD EXISTI	NG MDP		52.5	52.6	52.5	(3)3"C,3#300kc	mil,#300kcm	il N,#1/0G	
2	600/3	1	RTING PROCE			130	130	130	(2)2-1/2"C,3#		- 11 /	
3	600/3	мсс wa	DOD GRINDER	МСС		115	115	115	(2)2-1/2"C,3#			
4	400/3	SPACE				0	0	0				
5	400/3	SPACE				0	0	0				
6	60/3	SPD				0	0	0				
		тот	AL CONNECTE	D KVA BY F	PHASE	297	298	297				
			CONN KVA	CALC KVA		1	I	I		CONN KVA	CALC KVA	
	LIGHTING		0	0	 (125 %	3)		с	ONTINUOUS	10	12.5	(125%)
	LARGEST	MOTOR	344	430	(125%	•		н	EATING	0	0	(N/A)
	OTHER M	OTORS	417	417	(100%	š)		С	OOLING	0	0	(N/A)
	RECEPTA	CLES	0	0	(50%)	•		Ν	ONCONTINUOUS	0	0	(100%)
	KITCHEN	EQUIP	0	0	(N/A))		D	IVERSE	0	0	(N/A)
								М	ETERED DEMAND	270	338	(125%)
									OTAL KVA ALANCED 3-PHA	1,140	1,290 1,550	

DEVICE	FAULT	AIC RATING	L-N VOLTS	UTILITY	FED FROM		FEEDER
				FAULT	DEVICE	FAULT	SIZE
NEW MG&E TRANSFORMER	68,613	100,000	277V	65,000			
NEW SERVICE MAIN - ALTERNATE 6	63,781	100,000	277V	60,151	NEW MG&E TRANSFORMER	65,000	(5)#600kcmil
NEW CT CABINET	63,390	100,000	277V	59,759	NEW SERVICE MAIN - ALTERNATE 6	60,151	(5)#600kcmil
NEW MDP - ALTERNATE 6	62,318	65,000	277V	58,683	NEW CT CABINET	59,759	(5)#600kcmil
EXISTING MDP	52,763	65,000	277V	50,104	NEW MDP - ALTERNATE 6	58,683	(3)#300kcmil
LPA1(X)	40,208	42,000	277V	38,675	EXISTING MDP	50,104	#3
LPA2(X)	36,849	42,000	277V	35,562	LPA1(X)	38,675	#3
XF T/A(X)	10,570	22,000	120V	10,515	EXISTING MDP	50,104	#1
RPA1(X)	10,519	22,000	120V	10,465	XF T/A(X)	10,515	#600kcmil
RPA2(X)	10,440	22,000	120V	10,386	RPA1(X)	10,465	#600kcmil
SORTING PROCESS MCC	60,095	65,000	277V	56,588	NEW MDP - ALTERNATE 6	58,683	(2)#350kcmil
WOOD GRINDER MCC	40,583	65,000	277V	38,111	NEW MDP - ALTERNATE 6	58,683	(2)#350kcmil

SCS ENGINEERS 2830 DAIRY DRIVE MADISON, WI 53718-6751 PHONE: (608) 224-2830

> **D**JDR ENGINEERING, INC. 5525 NOBEL DRIVE SUITE 110

MADISON, WI 53711 ph:608.277.1728 fax:608.271.7046 JDR Project No. 150012

DEMOLITION WASTE RECYCLING FACILITY 7102 US HIGHWAY 12/18 MADISON, WISCONSIN

DANE COUNTY DEPARTMENT OF PUBLIC WORKS SOLID WASTE DIVISION 1919 ALLIANT ENERGY CENTER WAY MADISON, WI 53713

PROCCESS AND CIVIL ENGINEER: SCS ENGINEERS 2830 DAIRY DRIVE MADISON, WI 53718-6751 (608) 224-2830

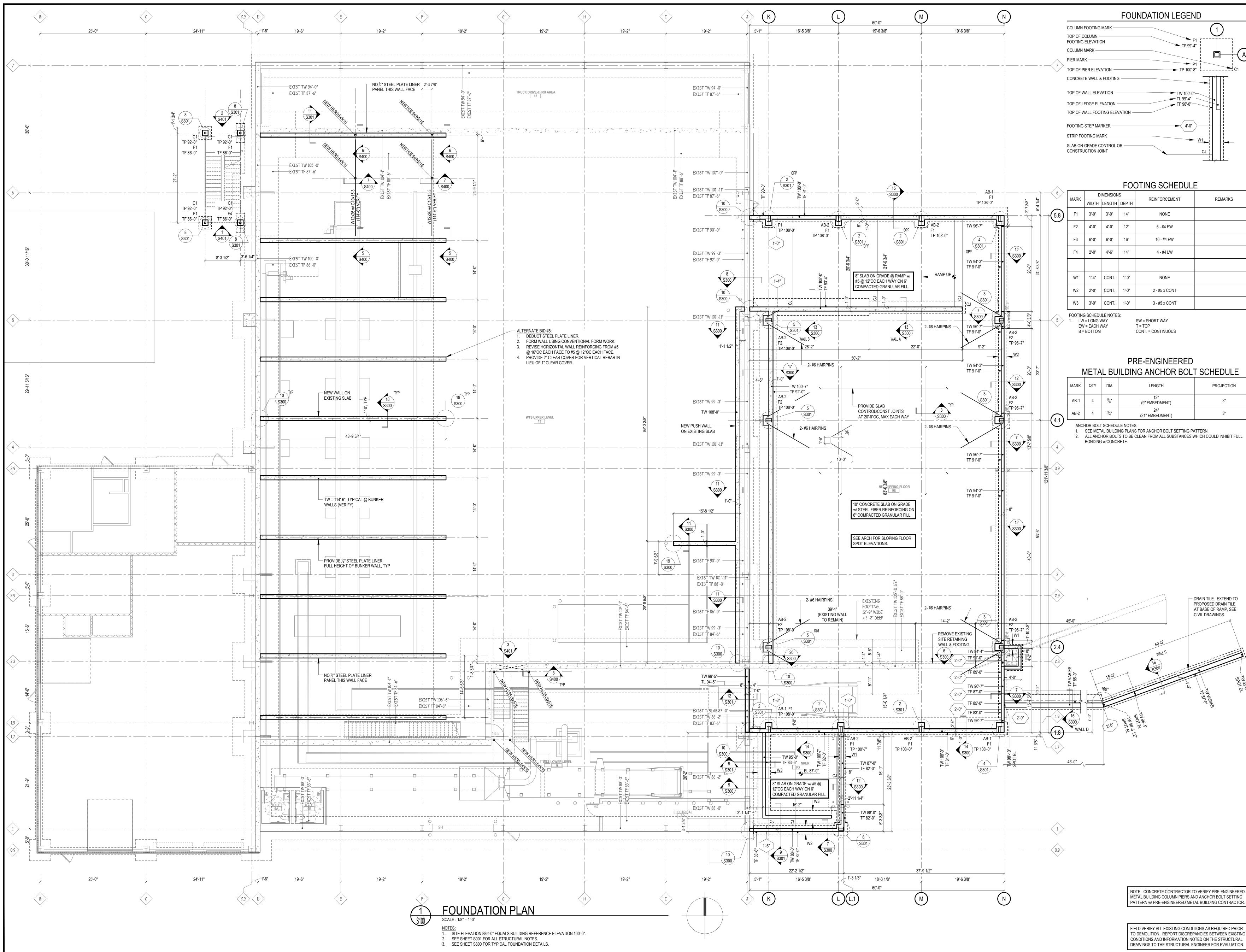
ARCHITECT: DORSCHNER ASSOCIATES, INC. 849 E. WASHINGTON AVE., SUITE 112 MADISON, WI 53703

STRUCTURAL ENGINEER: PIERCE ENGINEERS, INC. 10 WEST MIFFLIN ST., SUITE 205 MADISON, WI 53703

MECHANICAL, ELECTRICAL, PLUMBING DESIGN JDR ENGINEERING, INC. 5525 NOBEL DRIVE, SUITE 110 MADISON, WI 53711

REVISION	DATE	BY	TITLE		
PROJECT	NO.		25214236.00		
DRAWN:			04/28/15		
REVISED:			04/28/15		
DRAWN B			JDR		
CHECKED			JDR		
APPROVED) BY:				
BID DOCUMENTS ISSUED 04/28/15					
ELECTRICAL SCHEDULES					
	SHE	ETI	NUMBER		

E800



		-			
		I			
		I			
		l			
\mathcal{O}	2830 DAIRY DRIVE MADISON, WI 53718-6751				
ン	PHONE: (608) 224–2830	I			
		I			
	CONSTRUCTION AND	I			
	CONSTRUCTION AND DEMOLITION WASTE	I			
		I			
	7102 US HWY 12/18 MADISON, WISCONSIN	I			
		I			
	DANE COUNTY DEPARTMENT OF PUBLIC WORKS SOLID WASTE DIVISION	I			
	1919 ALLIANT ENERGY CENTER WAY MADISON, WI 53713	I			
		I			
		I			
	PROCESS AND CIVIL ENGINEER: SCS ENGINEERS	I			
	2830 DAIRY DRIVE MADISON, WI 53718-6751	I			
	(608) 224-2830	I			
	ARCHITECT: DORSCHNER ASSOCIATES, INC.	I			
	849 E. WASHINGTON AVE., SUITE 112 MADISON, WI 53703	I			
	STRUCTURAL ENGINEER:				
	PIERCE ENGINEERS, INC. 10 WEST MIFFLIN ST., SUITE 205	I			
	MADISON, WI 53703				
	MECHANICAL, ELECTRIC, PLUMBING DESIGN: JDR ENGINEERING, INC.				
	5525 NOBEL DRIVE, SUITE 110 MADISON, WI 53711				
	Pierce Engineers Inc				
	PIERCE ENGINEERS INC CONSULTING STRUCTURAL ENGINEERS 10 West Mifflin St, Suite 205 Madison, WI 53703 Phone: 608.256.7304 Fax: 608.256.7306				
	PE PROJECT 15080	I			
		I			
		I			
		I			
		I			
		I			
		I			
		I			
		I			
		I			
		I			
		I			
		I			
		I			
		I			
		I			
		I			
		I			
		I			
		I			
		I			
		I			
	Ν	I			
۲ د		I			
		I			
		I			
		I			
		I			
	REVISION DATE BY TITLE	-			
		-			
		1			
		1			
		┨			
		J			
	PROJECT NO. 25214236.00	┦			
	DRAWN: 04/28/15 REVISED:	1			
	DRAWN BY: PE	┨			
	CHECKED BY: PE APPROVED BY:	┨			
	BID DOCUMENTS				
	ISSUED 04/28/15				
		-			
	FOUNDATION PLAN				
,	SHEET NUMBER	1			
	S100	1			

