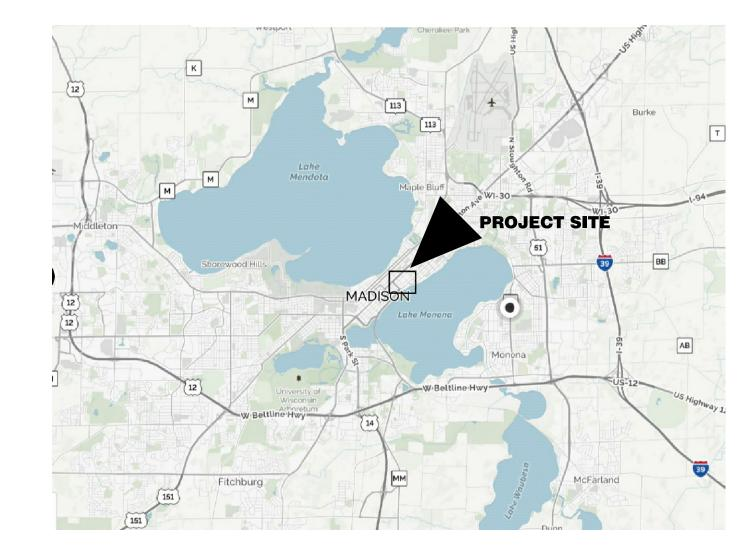
Architecture Planning

Dorschner Associates, Inc.
849 E. Washington Ave., Ste. 112
Madison, Wisconsin 53703

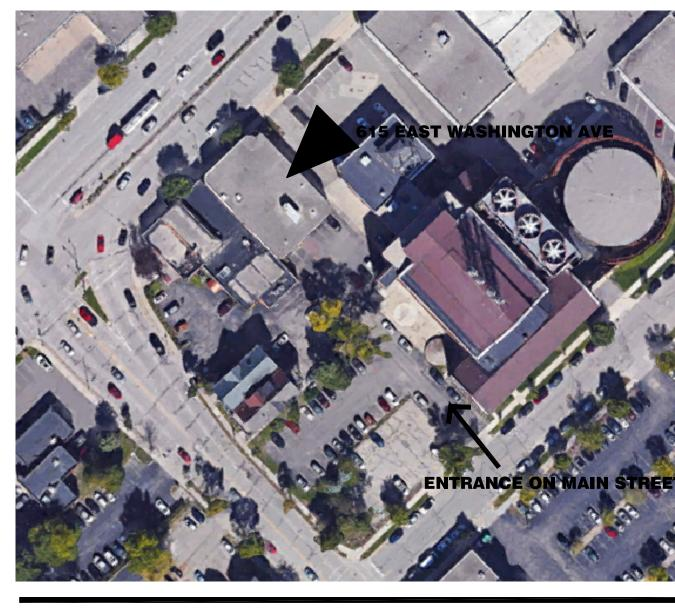
DANE COUNTY DAY RESOURCE CENTER REMODELING 615 EAST WASHINGTON AVENUE MADISON, WISCONSIN

DORSCHNER|ASSOCIATES # 15013.01

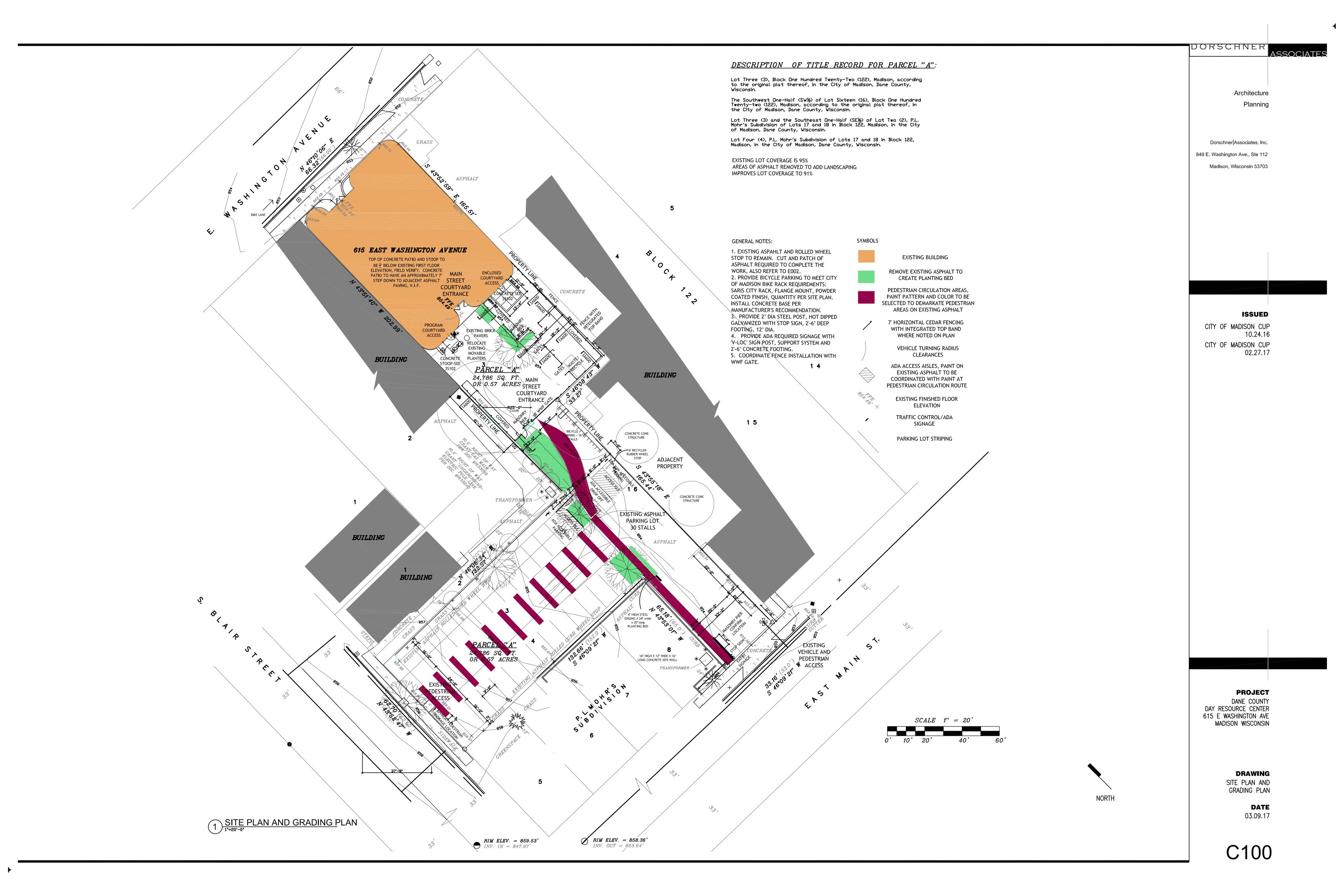
DANE COUNTY RFB #317012

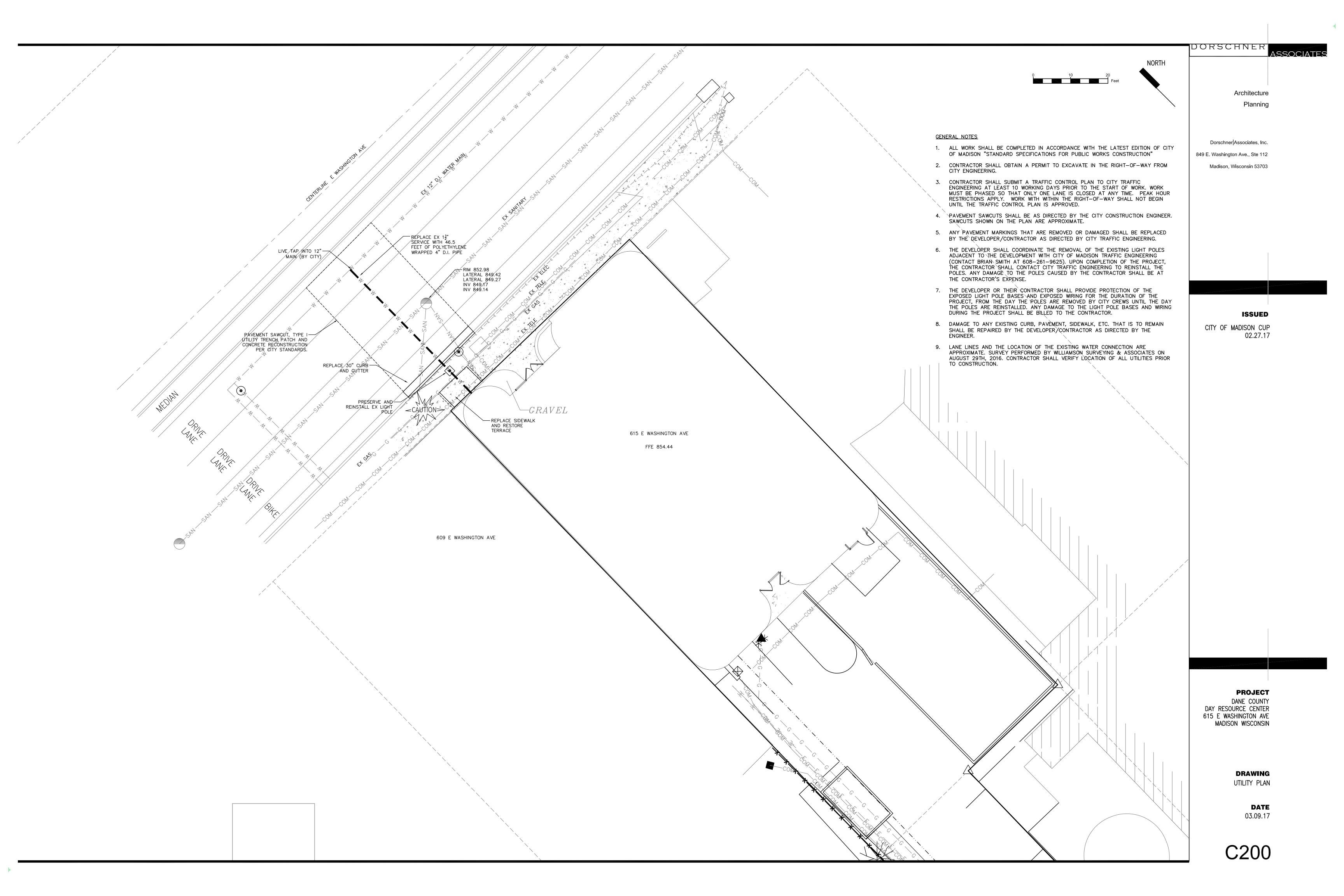


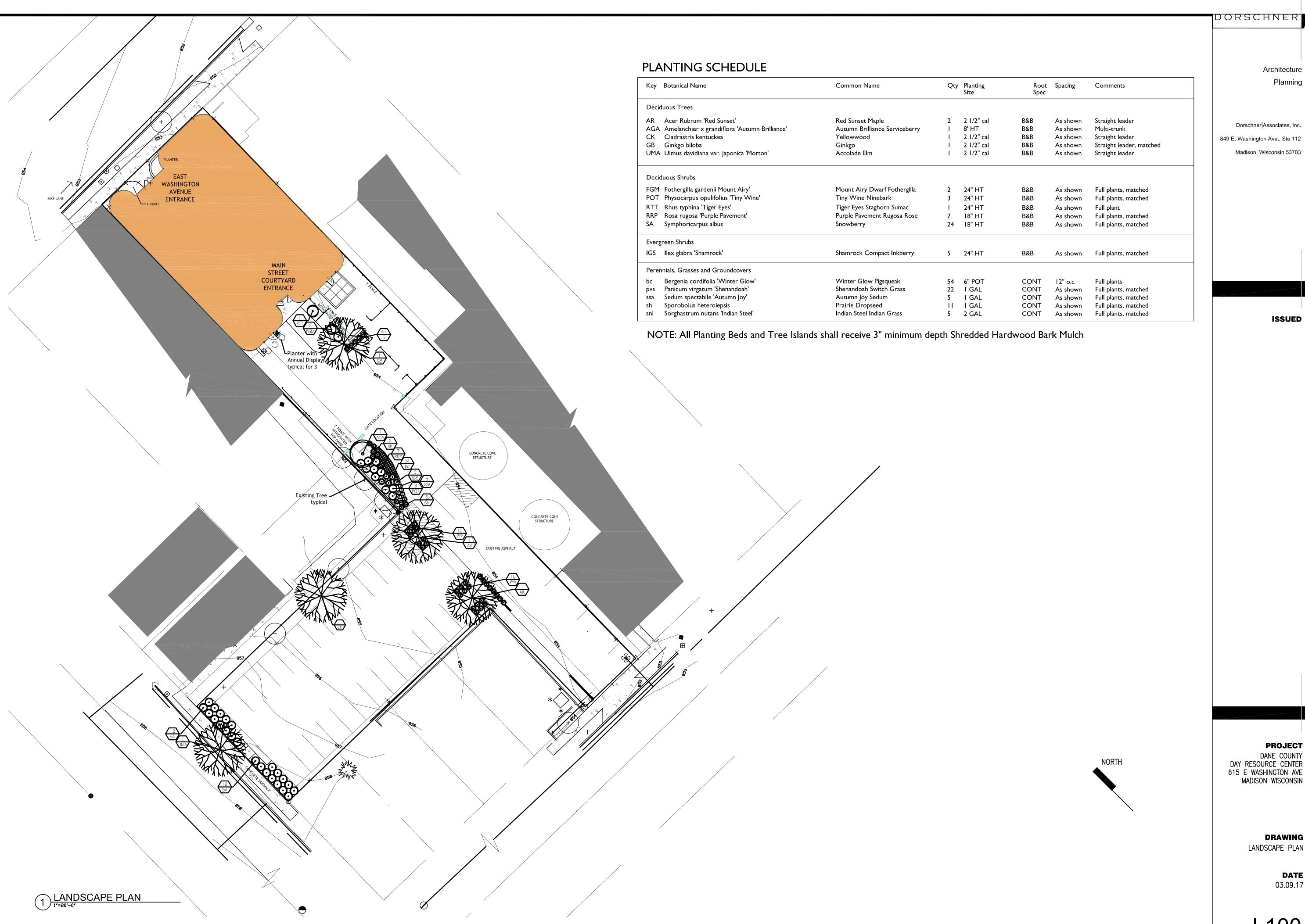
MADISON, WISCONSIN



ABBREVIATIONS ARCHITECTURAL SYMBOLS AND LEGEND INDEX OF DRAWINGS COVER SHEET, INDEX OF DRAWINGS AND SYMBOLS & ABBREVIATIONS DETAIL REFERENCE AMERICANS WITH DISABILITIES ACT - SHEET REFERENCE ABOVE FINISHED FLOOR ALUMINUM C100 ACCESS PANEL WALL SECTION REFERENCE - SHEET REFERENCE CORNER GUARD — DETAIL NUMBER CONTROL JOINT CONCRETE MASONRY UNIT WALL SECTION REFERENCE **DEMOLITION** CONCRETE DEMOLITION FLOOR PLANS CERAMIC TILE ARCHITECTURAL EXTERIOR ELEVATIONS ELEVATION REFERENCE EXPANSION JOINT ROOF PLAN AND DETAILS ELECTRIC WATER COOLER REFLECTED CEILING PLANS FLOOR DRAIN PARTITION TYPE REF. SEE SHEET A700 CASEWORK SECTIONS FO FOUNDATION DRAIN SYSTEM FLUSHOUT EXTERIOR DETAILS ____ DOOR SCHEDULE AND DETAILS FIRE TREATED PARTITION TYPES FIRE EXTINGUISHER AND TYPE WINDOW TYPES SEE A700 INTERIOR ELEVATIONS GYPSUM WALL BOARD FINISH PLANS 1 HOUR FIRE RATED WALL HOLLOW METAL MARKER BOARD 2 HOUR FIRE RATED WALL STRUCTURAL PLANS AND DETAILS TACK BOARD STRUCTURAL DETAILS BULLETIN BOARD DOOR SWING w/NUMBER. SEE A700 MASONRY OPENING PLUMBING DEMOLITION, SYMBOLS, ABBREVIATIONS AND SHEET INDEX NOT IN CONTRACT EXISTING DOOR SWING w/NUMBER. SEE A700 UNDERFLOOR PLUMBING PLAN AND DETAILS OWNER FURNISHED CONTRACTOR INSTALLED FIRST AND SECOND PLUMBING FLOOR PLANS WASTE AND VENT DIAGRAM REVISIONS OWNER FURNISHED OWNER INSTALLED DOMESTIC WATER AND FUEL GAS DIAGRAMS OPP OPPOSITE RECESSED FIRE EXTINGUISHER P.LAM. PLASTIC LAMINATE FIRE PROTECTION SURFACE MOUNT FIRE EXTINGUISHER FP100 FIRST AND SECOND FIRE PROTECTION FLOOR PLANS REV REVERSE R.O. ROUGH OPENING x70-1 SPOT ELEVATION (FEET-INCHES) S.S. STAINLESS STEEL FIRST AND SECOND FLOOR HVAC — DEMOLITION PLANS x70.83 SPOT ELEVATION (FEET.DECIMAL) FIRST AND SECOND FLOOR HVAC PLANS - NEW WORK ROOM NAME & NUMBER U.N.O. FIRST AND SECOND FLOOR HVAC PIPING PLANS - NEW WORK UNLESS NOTED OTHERWISE SEE FINISH PLAN SHEET A900 ROOF PLAN HVAC DEMOLITION AND NEW WORK VCT VINYL COMPOSITION TILE HVAC DETAILS WD HVAC SCHEDULES WATER PROOFING WORK POINT SYMBOLS, ABBREVIATIONS, RISER DIAGRAM AND SHEET LIST MAJOR USE & OCCUPANCY CLASSIFICATION: A-3 CONSTRUCTION CLASSIFICATION: IiiB FIRST AND SECOND FLOOR PLANS — ELECTRICAL DEMOLITION GROSS FLOOR AREA OF RENOVATION: FIRST FLOOR 5,565 SF, SECOND FLOOR 5,858 SF FIRST AND SECOND FLOOR PLANS - POWER AND SYSTEMS FIRST AND SECOND FLOOR PLANS - LIGHTING A/V RISER DIAGRAMS AND NOTES MAXIMUM EXIT ACCESS TRAVEL DISTANCE: 250' ELECTRICAL DETAILS ELECTRICAL SCHEDULES ELECTRICAL SCHEDULES <u>AUDIO VISUAL</u> AVS-2.1 AV DESIGN LAYOUT DEVICE MAP AVS-3.1 AV DESIGN LAYOUT POWER-CONDUIT-PLATES AVS-4.1 AV DESIGN LAYOUT FIRST FLOOR AV SCHEME







DORSCHNER ASSOCIATES

> Architecture Planning

Dorschner Associates, Inc. 849 E. Washington Ave., Ste 112

ISSUED

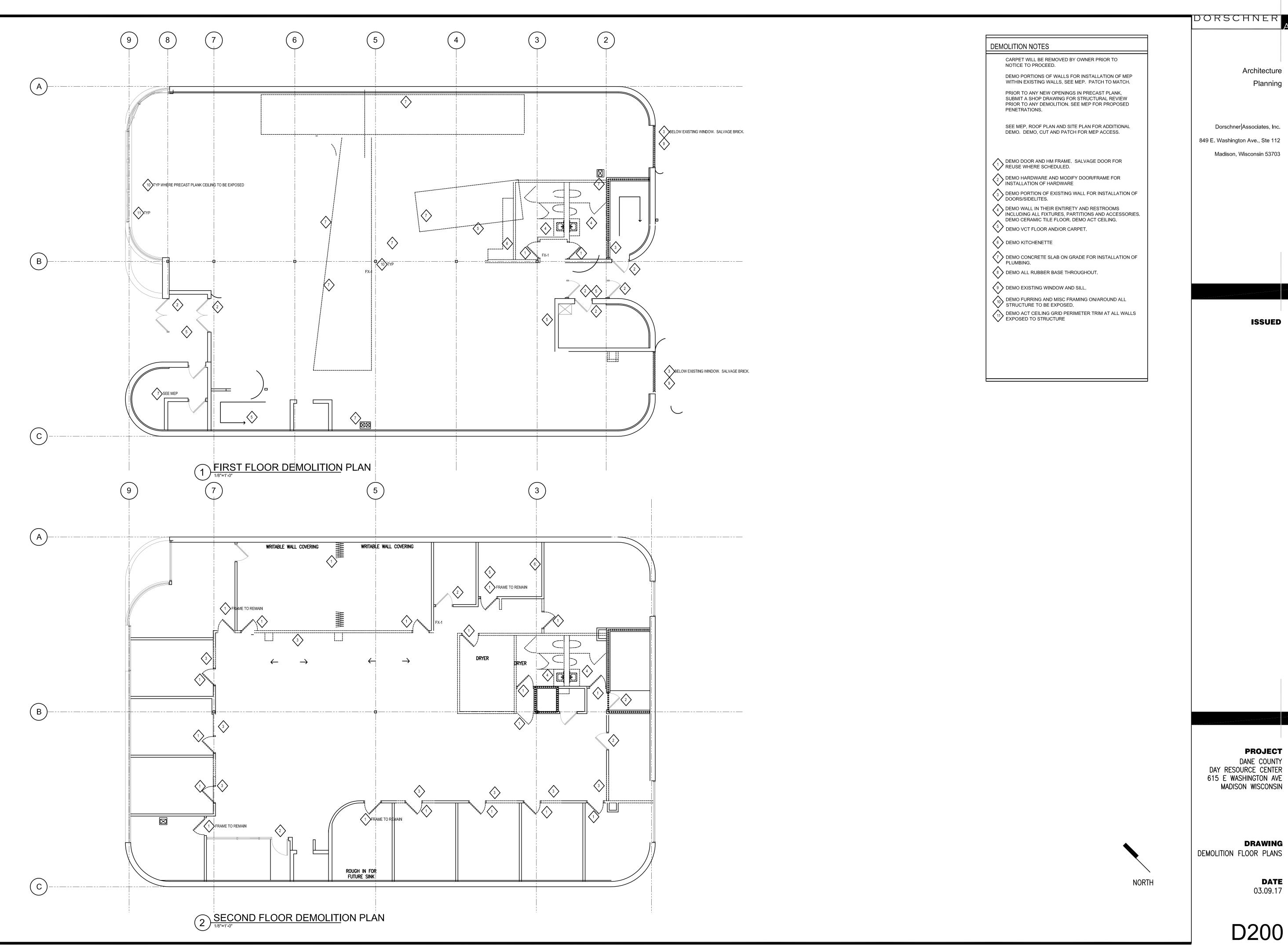
PROJECT

DANE COUNTY DAY RESOURCE CENTER 615 E WASHINGTON AVE MADISON WISCONSIN

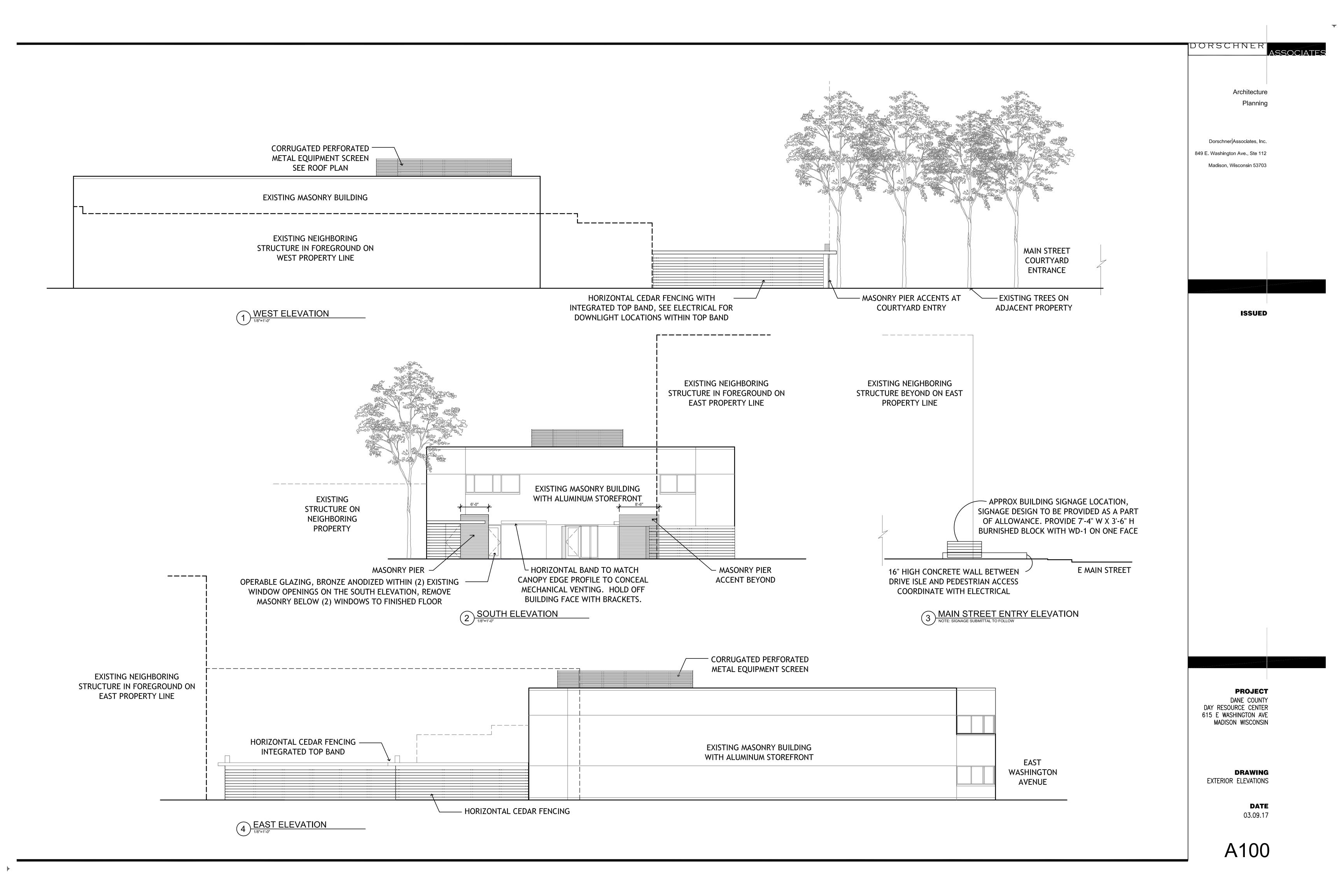
DRAWING LANDSCAPE PLAN

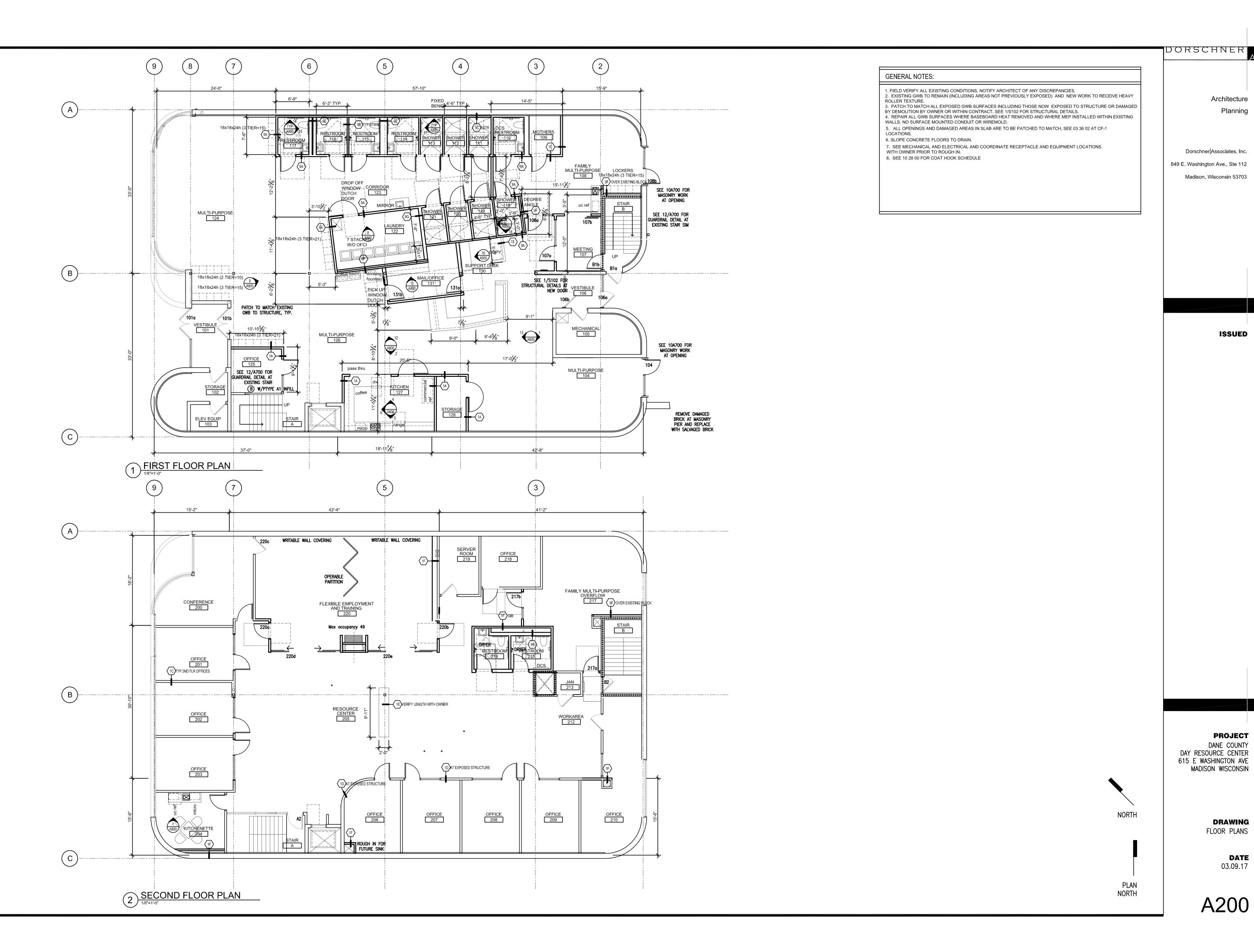
DATE 03.09.17

L100

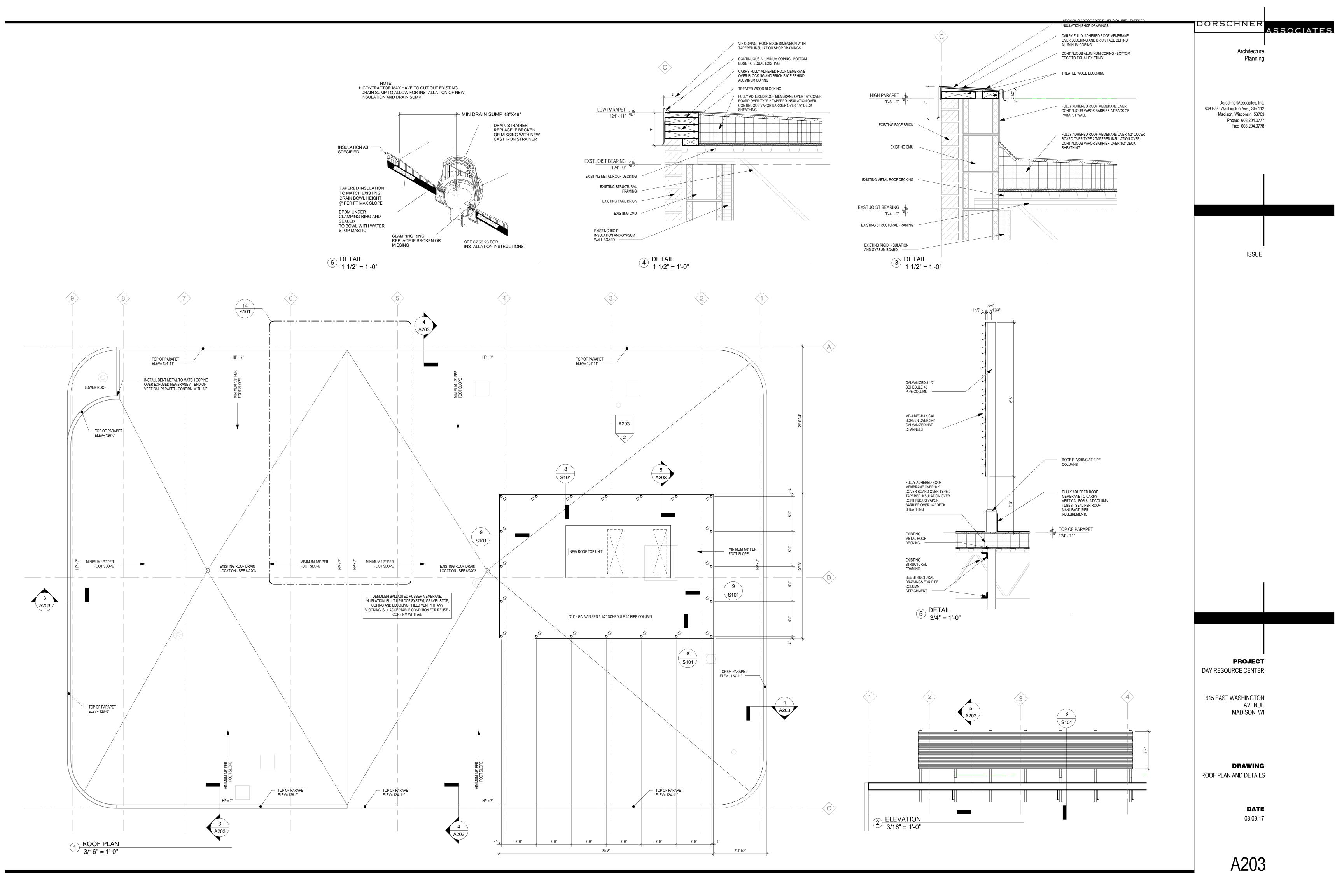


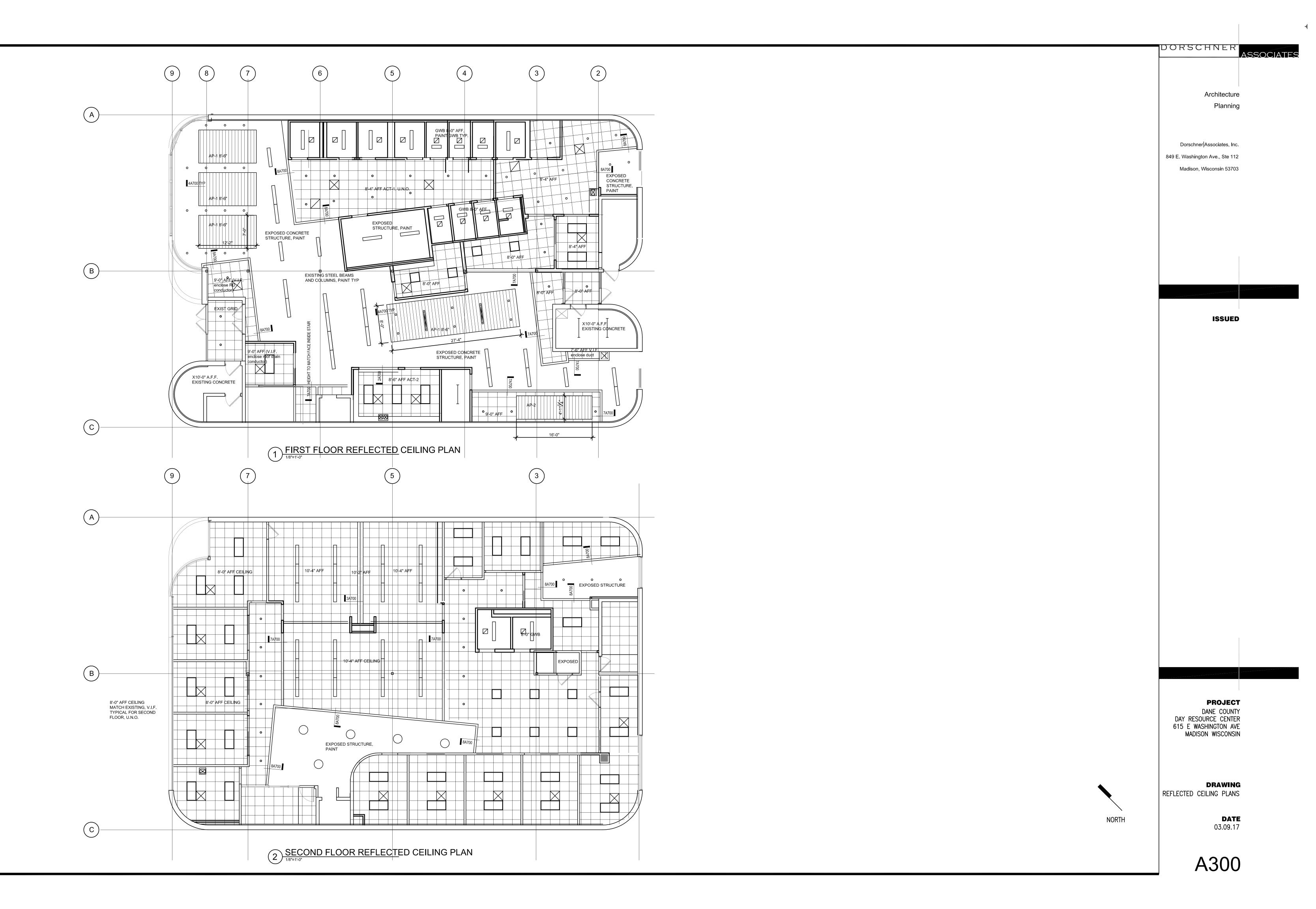
Planning

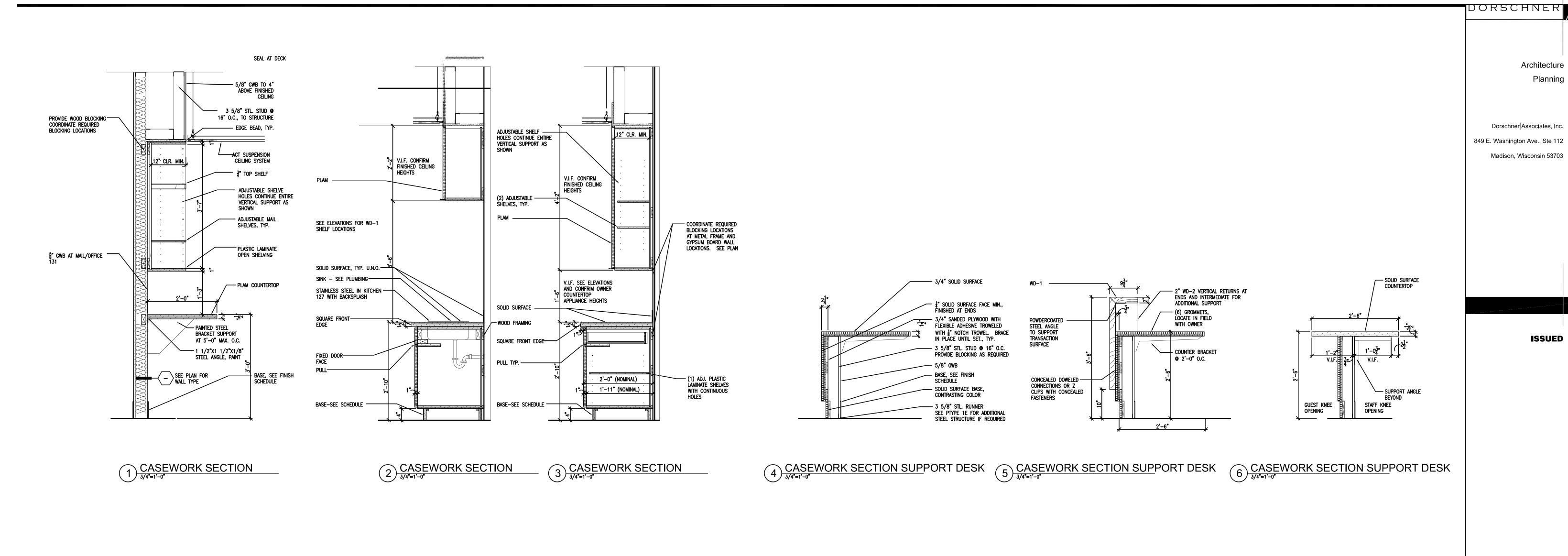




ASSOCIATES







PROJECT

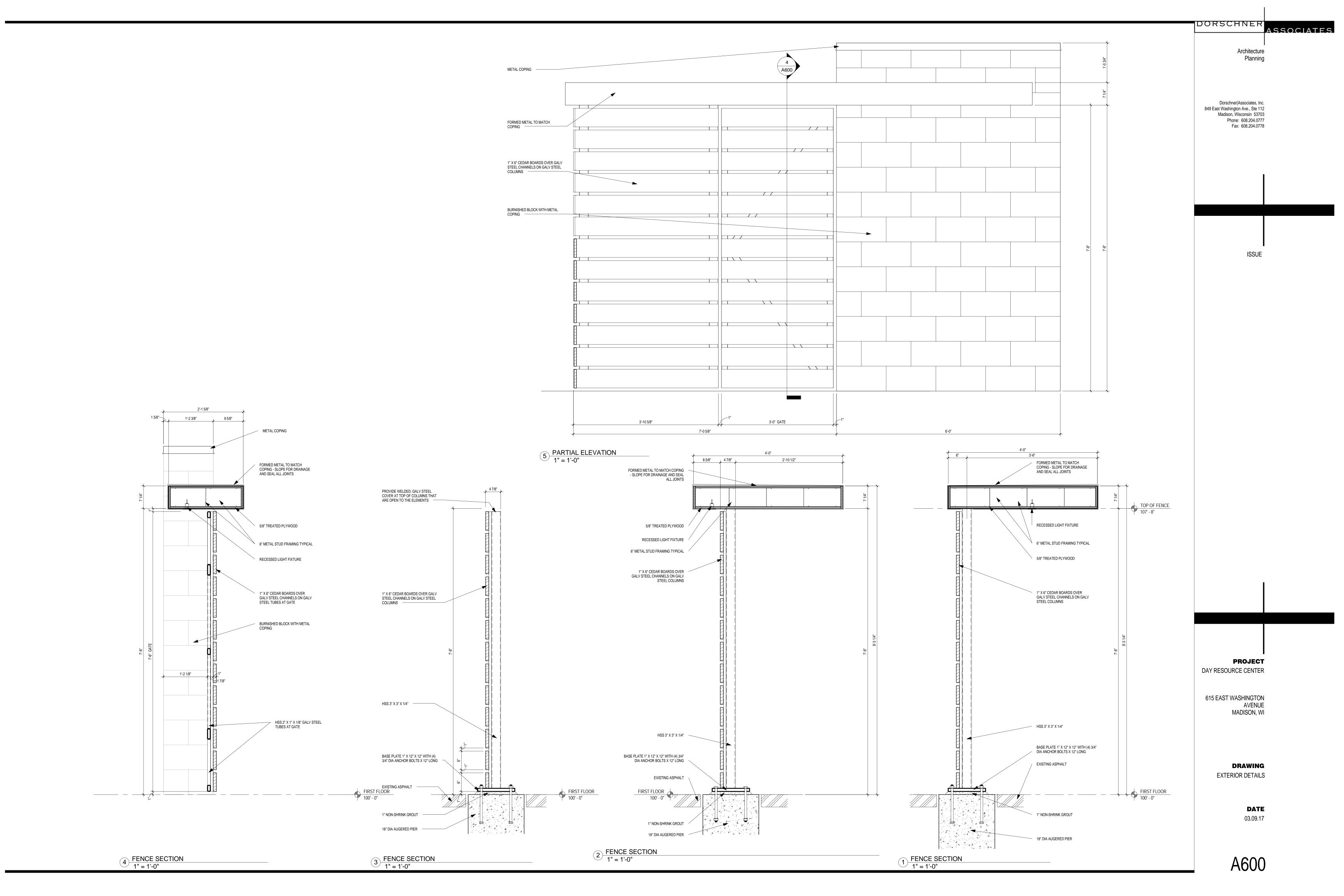
DANE COUNTY
DAY RESOURCE CENTER
615 E WASHINGTON AVE
MADISON WISCONSIN

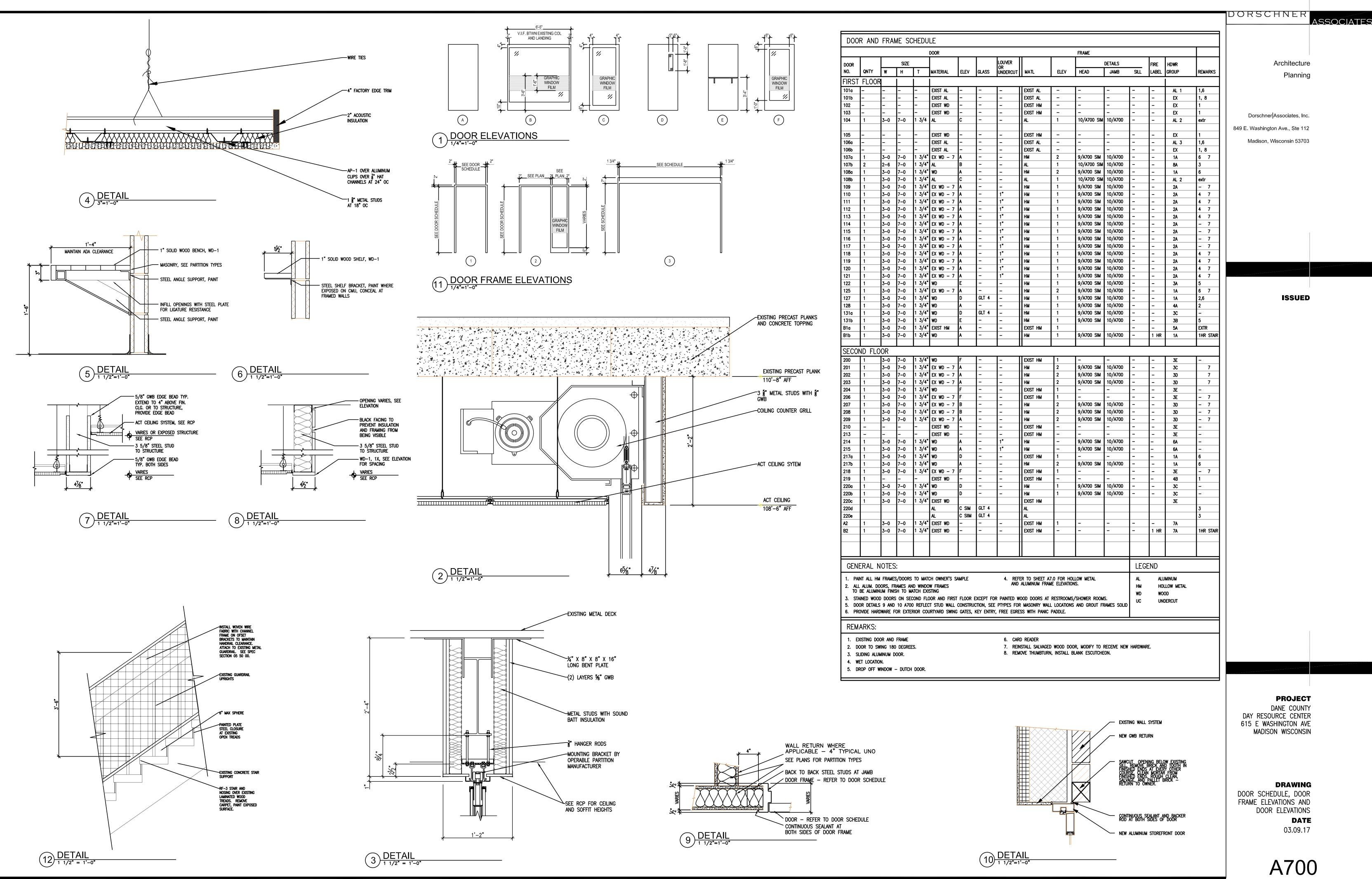
ASSOCIATES

DRAWINGCASEWORK SECTIONS

DATE 03.09.17

A500





DORSCHNER ASSOCIATES Architecture Planning Dorschner Associates, Inc. 849 E. Washington Ave., Ste 112 Madison, Wisconsin 53703 **ISSUED** NEW 3 5/8" METAL STUDS WITH 5/8" GWB BOTH SIDES - NEW WALL TO CONTINUE FROM TOP OF EXISTING SOLID SURFACE CAP ACOUSTICAL SEAL, BOTH SIDES AT STRUCTURE AT 1BS 5/8" GWB, ACOUSTICAL SEAL, BOTH SIDES AT STRUCTURE AT 1AS WALL TO UNDERSIDE OF - "Z" SHAPED ALUMINUM REVEAL MOLDING AT BOTH STRUCTURE FINISHED CEILING FINISHED CEILING SOUND ATTENUATION BLANKET SIDES OF WALL CAP EXISTING PARTITION OR NEW SOUND ATTENUATION
BLANKET TO EXTEND 2'-0"
TO EITHER SIDE OF
EXISTING WALL 5/8" GWB BOTH SIDES, ACOUSTICAL SEAL AT SOUND ATTENUATION
BLANKET AT WALL TYPE SOUND ATTENUATION BLANKET SOUND ATTENUATION BLANKET AT 1AS PLAN NEW FINISHED PLAN PLAN CEILING 3 5/8" STL STUD @ 16" O.C. TO STRUCTURE -COFRIM FURRING DEPTH WITH MEP — 3 5/8" STL STUD @ 16" O.C. TO STRUCTURE EXST WALL TO REMAIN OR 5/8" GWB BOTH SIDES OVER 3 5/8" STL STUD @ 16" O.C. TO STRUCTURE 6" STL STUD @ 16" O.C. TO STRUCTURE 3 5/8" METAIL STUDS WITH SOUND ATTENUATION 3 5/8" STL. RUNNER EXST WALL TO REMAIN 3 5/8" STL. RUNNER BASE (PER SCHEDULE) SCHEDULE) ACOUSTICAL SEALANT AT PERIMETER @ 1BS WALL TYPE ACOUSTICAL SEALANT SILL AT PERIMETER @ 1AS FLOOR FINISH (PER SCHEDULE) FLOOR FINISH FLOOR FINISH FLOOR FINISH (PER SCHEDULE) FLOOR FINISH (PER SCHEDULE) (PER SCHEDULE) (PER SCHEDULE) (PER SCHEDULE) AT ENDS OF RUN PROVIDE FULL WALL
HEIGHT SCHEDULE 40 STEEL TUBE WELDED
TO 6" X 3 5/8" X 1/4" BASE PLATE AND BOLTED
TO CONCRETE FLOOR FOR STABILITY. 1F (1D) (1B) COORDINATE WALL THICKNESS WITH MEP TYPICAL P-TYPE UNO - STRUCTURAL GLAZED TILE TO UNDERSIDE OF DECK 4" CMU TO UNDERSIDE OF DECK UNDERSIDE OF DECK 4" CMU TO UNDERSIDE HEAD HEAD OF DECK CMU TIGHT TO DECK SEE CEILING PLAN FINISHED CEILING -FINISHED CEILING -ABOVE FINISHED CEILING -FINISHED CEILING SEE CEILING PLAN SEE CEILING PLAN SEE CEILING PLAN 4" CMU WITH HORIZONTAL REINFORCING - 4" CMU WITH HORIZONTAL REINFORCING 12" NOMINAL CMU FINISHED CEILING 4" CMU WITH 4" STRUCTURAL 16" O.C. WITH HORIZONTAL **PROJECT** HORIZONTAL REINFORCING GLAZED TILE REINFORCING 16" O.C. SOUND ATTENUATION DANE COUNTY DAY RESOURCE CENTER 615 E WASHINGTON AVE BLANKET 8" NOMINAL CMU WITH HORIZONTAL REINFORCING 16" O.C. PAINT THIS SIDE - PAINT THIS SIDE ONLY ONLY PLAN MADISON WISCONSIN WD-1 - SEE ELEVATIONS FOR SIZE AND LAYOUT PLAN PLAN VERIFY NEW AIR SPACE REQUIREMENTS 3 5/8" STL STUD @ 16" O.C. TO STRUCTURE 4" STRUCTURAL GLAZED TILE WITH COVED BASE WITH A/E SIDES EPOXY FLOOR AND COVED BASE BLACK FACING TO PREVENT INSULATION EPOXY COVE TERMINATION EXISTING EXTERIOR WALL FROM BEING VISIBLE - EPOXY COVE **DRAWING** EPOXY FLOOR AND COVED BASE EPOXY FLOOR
AND COVED BASE TERMINATION TERMINATION WALL PARTITION TYPES EPOXY FLOOR AND COVED BASE RB-1 OVER 1/4" EPOXY FLOOR AND TREATED PLYWOOD DATE 9F) 9E) 9C) 9B 9G 03.09.17 1 WALL PARTITION TYPES
1 1/2"=1'-0" A701

