

 $\langle 9 \rangle$ 11 \ \(10 \)

(C)

DEMOLITION NOTES:

- REMOVE STAINLESS STEEL SINK COMPLETE WITH FAUCET, P-TRAP, SUPPLIES/STOP, GARBAGE DISPOSER, DISHWASHER CONNECTIONS AND ALL WATER AND VENT PIPING. CAP/PLUG WASTE PIPING AT OR BELOW FLOOR.
- REMOVE FLOOR OUTLET WATER CLOSET INCLUDING SUPPLY/STOP AND ALL WASTE, VENT AND COLD WATER PIPING. CAP/PLUG WASTE PIPING AT OR BELOW FLOOR.
- REMOVE COUNTER SINK COMPLETE WITH FAUCET, P-TRAP, SUPPLIES/STOP, AND ALL WATER AND VENT PIPING.
- REMOVE WALL HUNG URINAL INCLUDING FLUSH VALVE AND ALL WATER, WASTE, AND VENT PIPING.
- REMOVE FLOOR DRAIN AND ALL WASTE AND VENT PIPING AS REQUIRED. PATCH HOLE IN FLOOR WITH NON-SHRINK HYDRAULIC CONCRETE.
- REMOVE PORTION OF 4" MAIN VENT PIPING AS REQUIRED. EXISTING 4" VENT THROUGH ROOF TO REMAIN.
- REMOVE STALL URINAL INCLUDING FLUSH VALVE AND ALL WATER, WASTE, AND VENT PIPING. CAP/PLUG WASTE PIPING BELOW FLOOR. PATCH RECESS.
- REMOVE STAINLESS STEEL SINK COMPLETE WITH FAUCET, P-TRAP, SUPPLIES/STOP, GARBAGE DISPOSER, DISHWASHER CONFECTION AND ALL WASTE/VENT AND WATER PIPING. PATCH HOLE IN N FLOOR WITH NON-SHRINK HYDRAULIC CONCRETE.
- REMOVE FLOOR DRAIN AND PORTION OF WASTE PIPING AS REQUIRED.
- REMOVE 1-1/2" COLD DOWNSTREAM FROM WATER METER AND CAP WATER PIPING BELOW FLOOR.
- THE EXISTING METER TO BE REPLACED WITH NEW 1-1/2" METER. COORDINATE WITH THE MADISON WATER UTILITY.

PLUMBING ABBREVIATIONS

A COMPRESSED AIR

CP CIRCULATION PUMP CS | COLD SOFT WATER COLD WATER

EXISTING

FCO FLOOR CLEANOUT

HB HOSE BIBB

S SINK

V VENT

NATURAL GAS GC GENERAL CONTRACTOR

HOT WATER

DFU DRAINAGE FIXTURE UNIT

EC | ELECTRICAL CONTRACTOR

HVAC CONTRACTOR

CO CLEANOUT

GENERAL NOTES - PLUMBING

- COMPANIES. VISIT THE BUILDING SITE AND BECOME THOROUGHLY FAMILIAR WITH ALL EXISTING CONDITIONS AFFECTING THE WORK.
- 2. VERIFY ALL MEASUREMENTS, PIPE SIZES, PIPE LOCATIONS, ELEVATIONS, ETC. AT ALL SITES
- 3. DRAWINGS OF ALL OTHER TRADES SHALL BE REVIEWED. COORDINATE THE INSTALLATION AND SCHEDULING OF THE WORK WITH OTHER TRADES TO PREVENT INTERFERENCE WITH THEIR RESPECTIVE INSTALLATION.
- OF ALL ROOF DRAINS, PLUMBING FIXTURES, STRUCTURAL DIMENSIONS, AND LAYOUT.
- 5. IT IS THE INTENT OF THESE DRAWINGS THAT A COMPLETE WORKING SYSTEM PROPERLY TESTED WILL BE OPERATIONAL UPON COMPLETION OF INSTALLATION.
- 6. THE DRAWINGS ARE SCHEMATIC IN NATURE. ALL REQUIRED OFFSETS, FITTINGS, AND SUPPORTS SHALL BE INCLUDED IN THE BASE BID TO ACCOMMODATE ACTUAL FIELD CONDITIONS. FINAL LOCATIONS OF ALL WORK SHALL BE COORDINATED IN THE FIELD AND INSTALLED WHERE DIRECTED BY THE OWNER'S REPRESENTATIVE.

- 1. VERIFY UTILITY INFORMATION WITH LOCAL UTILITY

- 4. DETER TO ARCHITECTURAL DRAWINGS FOR EXACT LOCATION

| | PLUMBING SYMBOLS |
|-------------------|--|
| | SANITARY WASTE |
| | SANITARY VENT |
| —cw— | ———— COLD WATER |
| —cs— | COLD SOFT WATER |
| —нw <i>—</i> | ———— HOT WATER |
| —HWR— | — — HOT WATER RETURN |
| <u> </u> | TEMPERED WATER |
| —W— | DOMESTIC WATER SERVICE |
| 0 | FLOOR DRAIN |
| | BALL VALVE |
| | TEE (BRANCH TO SIDE) |
| | TEE (BRANCH DOWN) |
| Ω | RISER DOWN |
| <u>0</u> | RISER UP |
| CO | CLEANOUT (WALL WCO OR FLOOR FCO) |
| | CLEANOUT |
| | UNION |
| | CHECK VALVE |
| + | WALL HYDRANT OR HOSE BIBB |
| p | THERMOMETER |
| φ | PRESSURE GAUGE |
| Q | WATER HAMMER ARRESTOR |
| 25) | FIXTURE UNITS - DRAIN OR SUPPLY (DFU/WSFU) |
| \longrightarrow | FIXTURE OR EQUIPMENT STOPS |

PD100 PLUMBING DEMOLITION, SYMBOLS, ABBREVIATIONS, AND

P100 UNDER FLOOR PLUMBING PLAN &

FIRST AND SECOND PLUMBING

DOMESTIC WATER & FUEL GAS

PROJECT

DANE COUNTY DAY RESOURCE CENTER 615 E WASHINGTON AVE MADISON WISCONSIN

JORSCHNER

Architecture

Dorschner Associates, Inc.

Madison, Wisconsin 53703

849 E. Washington Ave., Ste 112

4564 EVERGREEN RD

MIDDLETON, WI. 53562

Planning

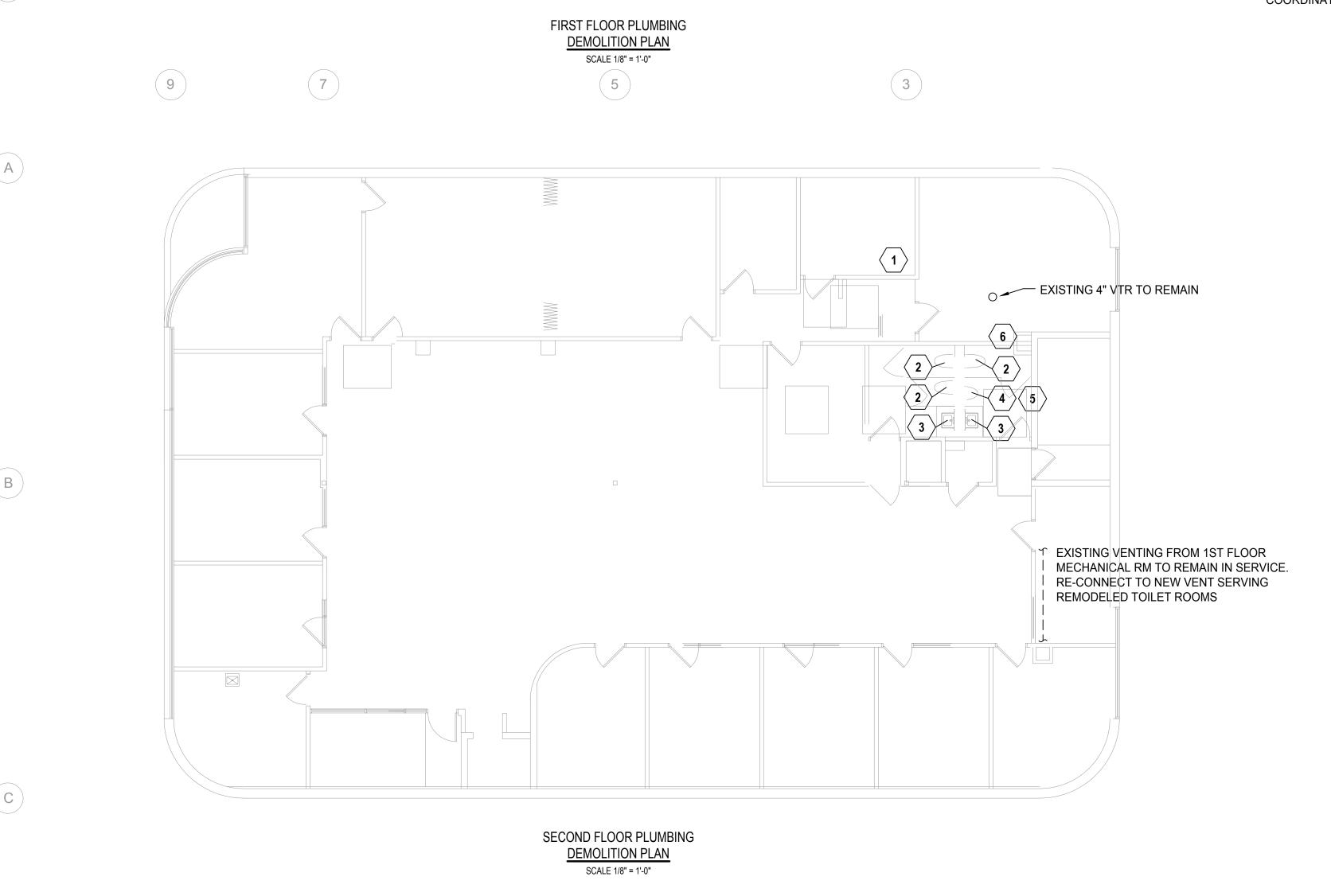
SELECT PLUMBING DESIGN, LLC

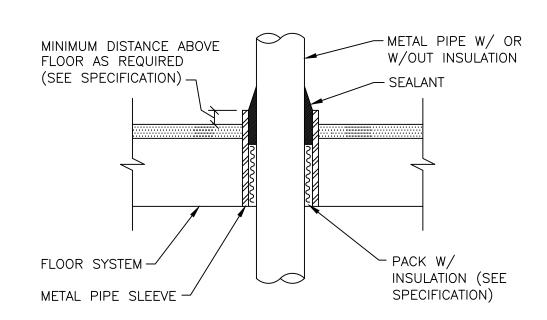
ISSUED

(608) 836-9674

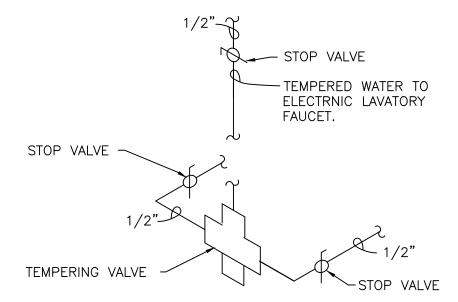
DRAWING

FIRST AND SECOND FLOOR PLUMBING DEMOLITION PLANS DATE 03.09.17

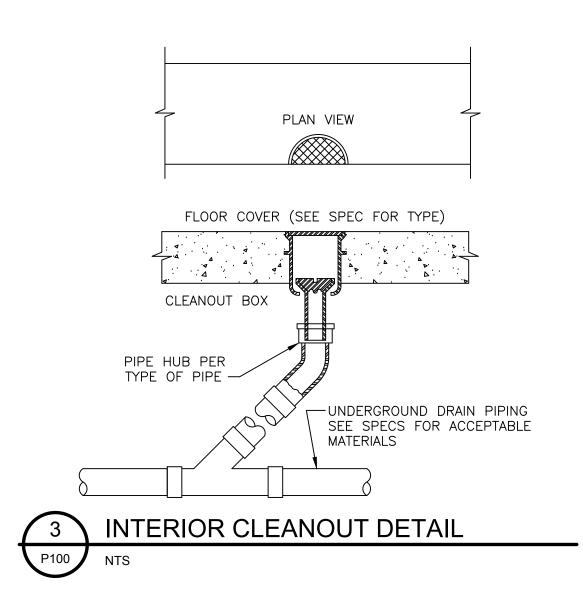


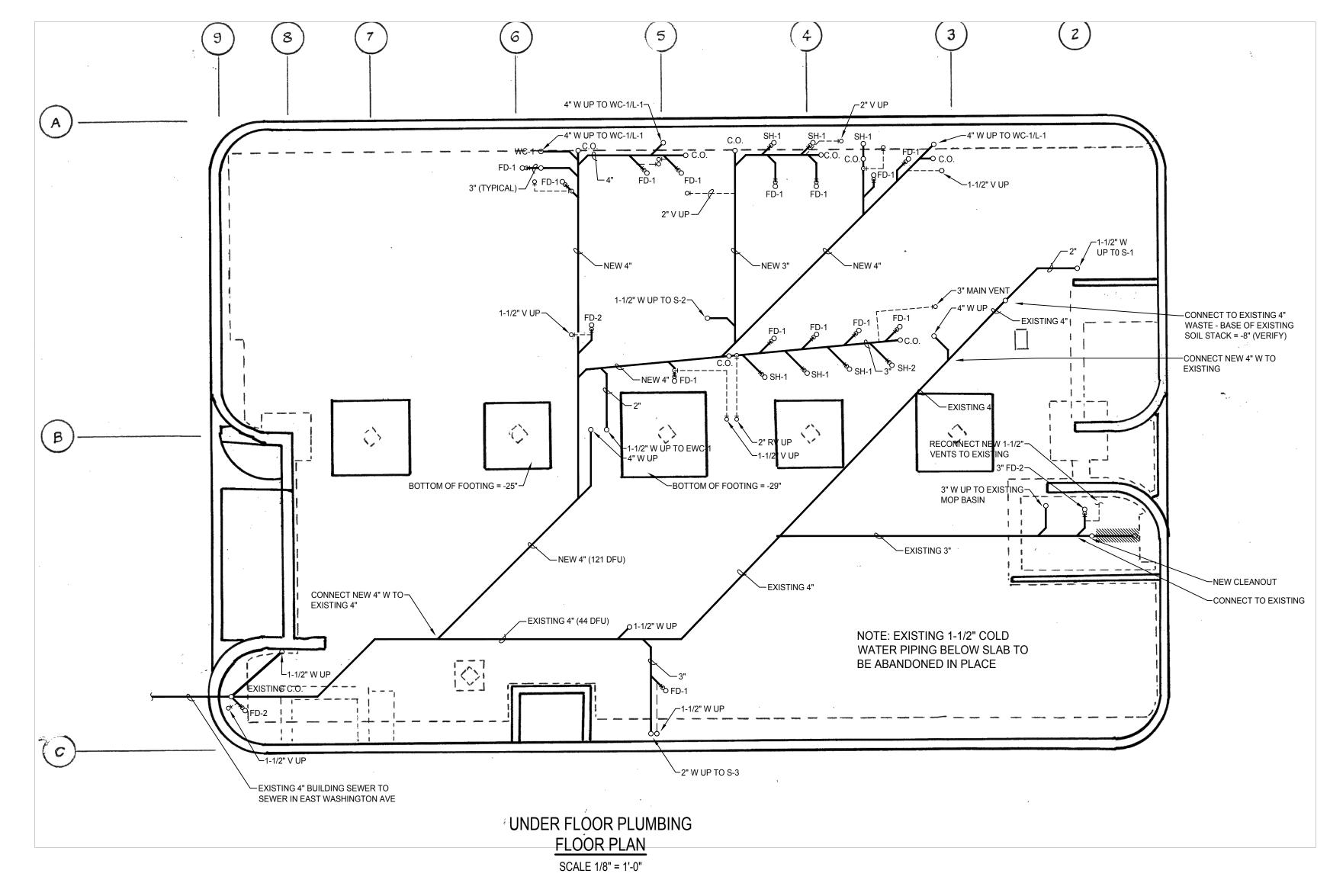


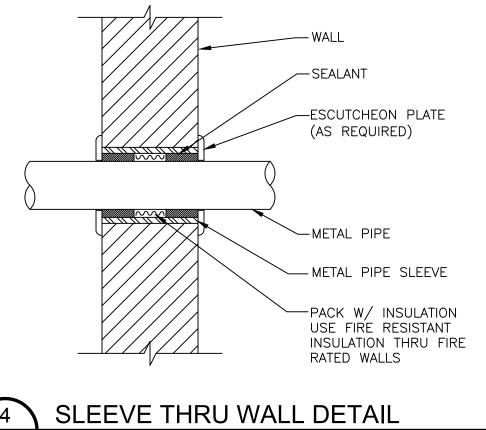
SLEEVE THRU FLOOR DETAIL P100

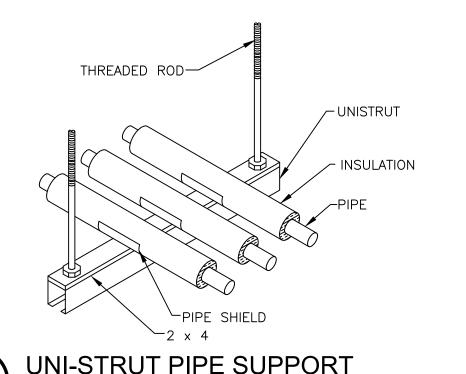


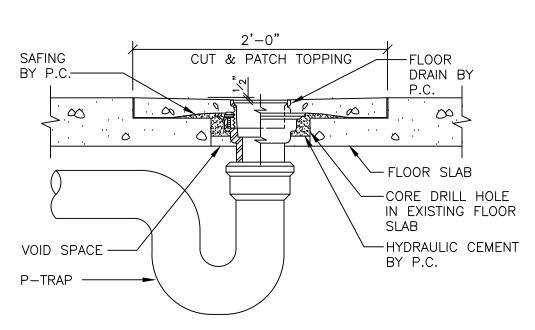
LAV. PIPING - ELECTRONIC FAUCET P100











UNI-STRUT PIPE SUPPORT

FLOOR DRAIN DETAIL (FD-3) P100 NTS

Architecture

Planning

Dorschner Associates, Inc. 849 E. Washington Ave., Ste 112 Madison, Wisconsin 53703

DORSCHNER

SELECT PLUMBING DESIGN, LLC

4564 EVERGREEN RD (608) 836-9674 MIDDLETON, WI. 53562

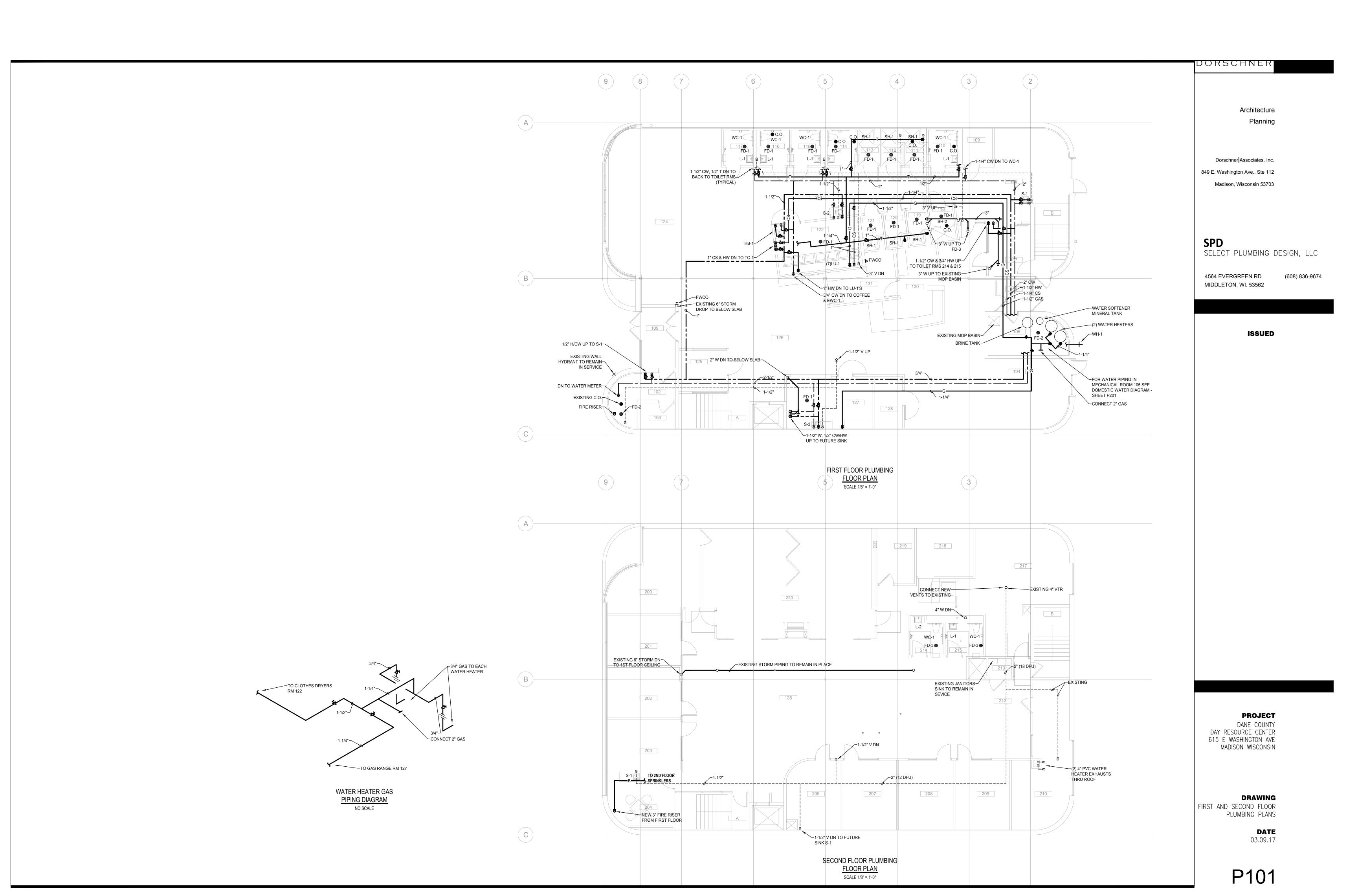
ISSUED

PROJECT DANE COUNTY DAY RESOURCE CENTER 615 E WASHINGTON AVE MADISON WISCONSIN

DRAWING UNDER FLOOR PLUMBING PLAN & DETAILS

> DATE 03.09.17

P100



DORSCHNER

Architecture

Planning

Dorschner Associates, Inc.
849 E. Washington Ave., Ste 112

Madison, Wisconsin 53703

SPD SELECT PLUMBING DESIGN, LLC

(608) 836-9674

4564 EVERGREEN RD MIDDLETON, WI. 53562

ISSUED

PROJECT

DANE COUNTY
DAY RESOURCE CENTER
615 E WASHINGTON AVE
MADISON WISCONSIN

DRAWINGWASTE & VENT DIAGRAM

DATE 03.09.17

P200

